HERCULUX Chengdu HercuLux Photoelectric Technology Co.,Ltd

Product Approval

Approval number: Effective date of approval:

Customer:

PN	Material Code	Product
HK-45@13-30-3030-22-1g-1	1.01.4315	PAR16-30°Lens

Manufacturer : Chengdu HercuLux Photoelectric Technology Co.,Ltd



	Supplier confirmation			Client confirmation			
Proposed		DATE		Qualified□			
Project manager		DATE		Unqualified□		DATE	
Audit		DATE		Audit		DATE	
Approved		DATE		Approved		DATE	
Stamp		DATE		Stamp		DATE	

(Confirmation of acceptance by both parties must be signed and sealed)

Factory: Chengdu Shuangliu District, Iot industrial park 2 road HercuLux Photoelectric Park

Phone: 028-85887727 (801) 028-85887990 (801) Fax: 028-85887730 www.hkoptics.com Sales Dept: Shenzhen Nanshan District Nanshan Cloud Valley Innovation Industrial Park Comprehensive Service Building,

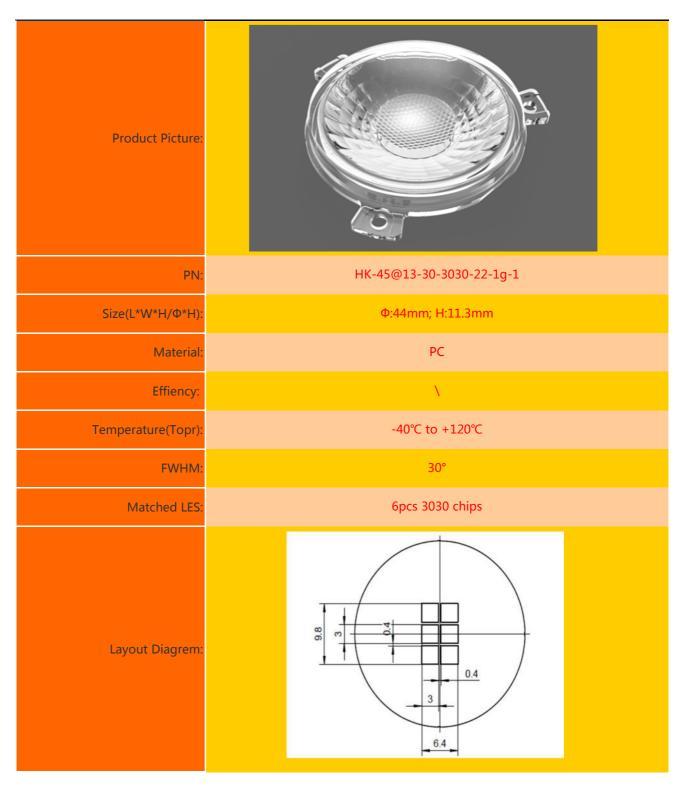
TEL: 0755-2937 1541 FAX: 0755-2907 5140

*Approval In duplicate, for both supplier and customer.

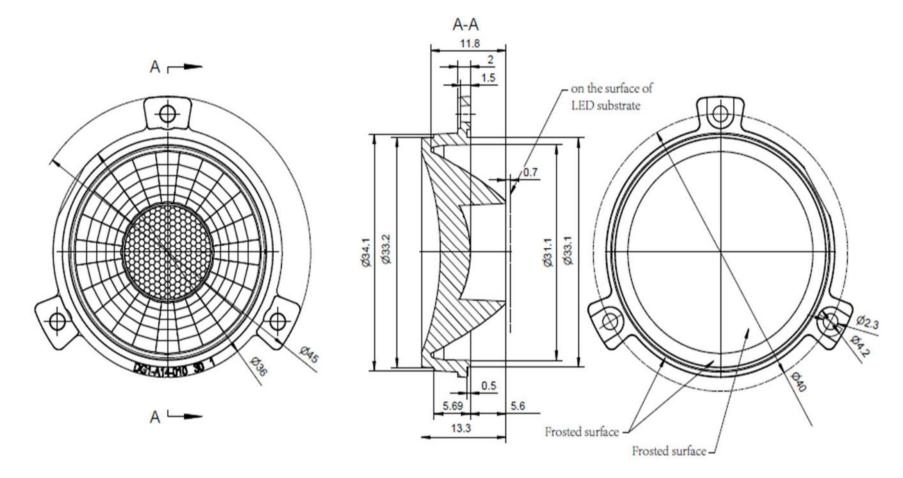


HERCULUX Product Approval

TEL: 0755-2937 1541 FAX: 0755-2907 5140 www.hkoptics.com Date updated: 2018/6/5








Technical Requirement:

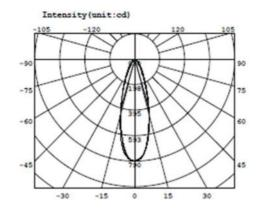
- 1. The surface don't have any defects of flash, shrink and bubble.
- 2. The uncharted fillet and pattern draft subject to the 3D drawing.
- 3. The uncharted dimensional tolerance subject to the 3D drawing.

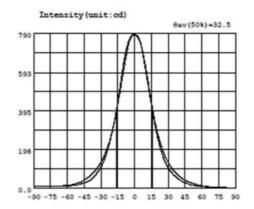
Optical Design				HK-45@13-	-30-3030-22-1g-1	1. 01. 4315
Structure Design		PAR16-30° Lens		-30° Lens Pages Qty		Weight
Assess						
Authorized		Material:	PC		CDHK	











Intensity data: (deg , cd) C0-180

λ	I	A	I	λ	I	A	I	λ	I	A	I
-90.0	10.81	-58.5	16.69	-27.0	167.4	4.5	757.8	36.0	62.83	67.5	6.584
-88.5	10.69	-57.0	17.95	-25.5	187.6	6.0	728.1	37.5	55.28	69.0	6.123
-87.0	10.58	-55.5	19.39	-24.0	210.7	7.5	685.2	39.0	48.46	70.5	5.768
-85.5	10.47	-54.0	21.23	-22.5	234.4	9.0	632.6	40.5	42.73	72.0	5.401
-84.0	10.36	-52.5	23.57	-21.0	268.8	10.5	581.3	42.0	37.67	73.5	5.095
-82.5	10.22	-51.0	26.45	-19.5	302.2	12.0	520.1	43.5	33.66	75.0	4.844
-81.0	10.14	-49.5	29.46	-18.0	338.6	12.5	480.6	45.0	29.19	76.5	4.650
-79.5	10.22	-48.0	33.01	-16.5	281.1	15.0	420.0	46.5	25.57	78.0	4.459
-78.0	10.30	-46.5	37.22	-15.0	429.8	16.5	379.5	48.0	22.49	79.5	4.293
-76.5	10.38	-45.0	42.63	-13.5	478.1	18.0	330.5	49.5	19.77	81.0	4.111
-75.0	10.50	-42.5	47.73	-12.0	527.9	19.5	288.3	51.0	17.38	82.5	4.062
-73.5	10.67	-42.0	53.45	-10.5	577.4	21.0	248.7	52.5	15.48	84.0	4.035
-72.0	10.95	-40.5	60.44	-9.0	629.2	22.5	215.9	54.0	13.89	85.5	4.017
-70.5	11.26	-39.0	68.32	-7.5	676.9	24.0	186.6	55.5	12.64	87.0	4.009
-69.0	11.59	-37.5	75.82	-6.0	720.0	25.5	161.1	57.0	11.65	88.5	4.006
-67.5	11.96	-26.0	84.50	-4.5	753.2	27.0	129.3	58.5	10.82	90.0	3.994
-66.0	12.41	-34.5	94.15	-3.0	774.2	28.5	121.7	60.0	10.04		
-64.5	13.09	-33.0	105.7	-1.5	783.2	30.0	106.4	61.5	9.193		
-63.0	13.88	-31.5	118.0	0.0	784.9	31.5	93.01	63.0	8.412		
-61.5	14.74	-20.0	132.2	1.5	783.4	33.0	80.91	64.5	7.718		
-60.0	15.64	-28.5	148.6	3.0	774.8	34.5	71.27	66.0	7.113		

Electricity Parameter:

Current I: 0.1000A Power: 3.509W Voltage V: 35.09V PF: 1.000

Optical Parameter (Distance=2.559m):

Diffuse angle: @(25%): 48.7deg@(50%): 32.5deg@(75%): 21.0deg@(50%): 32.5deg
Diffuse angle: @(25%): 48.7deg@(50%): 32.5deg@(75%): 21.0deg@(50%): 32.5deg
Imax=785.3cd (C=90.0deg,G=-0.5deg)
C0-180Plane Imax= 784.9cd(G=0.0deg)

C0-180Plane I0= 784.9cd



		Stan		Upper Size limit		r size nit	Test result1	Test result2	Test result3	Test result4	Judgn	nent
	diameter	. 3	6	36.1	35	5.8	35. 87	35. 92	35. 93	35. 9	Oł	<
1.Size	diameter	33	3.2	33.2	32	2.9	32. 95	32. 95	32. 92	32. 96	Oł	(
1.3126	height	13	3.3	13.5	13	3.1	13. 26	13. 3	13. 28	13. 29	Oł	(
	thicknes	s 1.	.5	1.57 1.4		43	1. 48	1.51	1.5	1.52	Oł	(
				Gate	shear c	an not	affect the app	earance of the	lamp			
		_		See	attachn	nent "A	ppearance Ins	pection Standa	ards"			
2.Appear	rance	See attachment "Appearance E				No burr	No burr	No burr	No burr	-	OK	
Quality		Inspec Standa	ction	<u> </u>		No stains		No stains	No stains No stains		s	OK
3.Materia	al		PC					Color	Tra	ansparent		ОК
	Testing LE	D					6pcs 303	0 chips				
	FWHM						See light distri	bution curve				
		Stan siz		Upper Size limit		r size nit	Test result1	Test result2	Test result3	Test result4	Judgn	nent
4.Optica I index	angle						32.1°	31.4°	31.7°	32. 51°	OK	
	K-value						2. 08	2.02	1.96	2.04	OK	
	Efficien	су					88. 50%	88.00%	90. 70%	89. 50%	OK	
	Facula See the signature sample					,						
	Comprehensive judgment Qualified											
Remarks												

- Tool Number: V-Vernier
 Caliper 2D-Quadratic HHeight Gauge M-Tool
 Microscope P-Needle TThick Gauge R-Radius
 Gauge E-Visual.
- 2. Test environment: In 20 °C -25 °C environment to achieve thermal equilibrium after the test. (Ambient temperature on the size of the product refer to the table on the right)

Length changes -Size: 50mm 0.8 (mm) Size: 100mm 0.6 ♣Size: 150mm -Size: 200mm 0.4 -Size: 250mm 0.2 Size: 300mm 0 0 10 20 30 40 (°C)

Precautions:

- 1. Wear clean gloves during lens assembly to prevent contamination of the lens surface.
- 2. Take the lens try to avoid touching the total reflection surface.
- 3、When the lens surface contamination, you can only gently wipe with soft cotton sticky neat neutral solvent, not allowed to wipe with industrial solvents.




PN	N	HK-45@13-30-3030-	22-1g-1	Product Name	PAR16-3	0°Lens			
Product r	material	PC		Customer					
Package (diagram	Single Vacuu	m package				/		
		Single vacuu	Праскаве	Вох	package				
Droduct	n a akin a		A/ Box		Box/Layer				
Product	packing		Layer/Box		A/ Carton				
	NO.	Part No	Part name	Size	Dosage	Unit	Remarks		
	1	2.07.0062	Blister box	23cm*21cm		BAG			
	2	2.08.0001	PE film	30cm*30cm		PCS			
Packagin	3	2.06.0005	Reel label paper	6.2cm*8cm		PCS			
g Materials	4	2.06.0005	Box label paper	6.2cm*9.2cm		PCS			
	5	2.06.0003	big plate	46.8cm*42.8cm		PCS			
-	6	2.06.0001	big carton	46.8cm*42.8cm*30 m	ôc	PCS			
Remarks	Scattered packaging is not subject to this specification								



Special notice

When gule pass through holes, columns and other structures, or part of the thin structure, will form a weld line. The product which uses multi-point injection welding line will appear because of the combination of sol, as shown below:



Please note:

The appearance of lines in the structure of the product as well as at the screw hole is a normal phenomenon, will not affect the actual use of the product, and can not be avoided at this stage.



Appearance inspection standards

1 Operating procedures

1.1.1Sampling standards, sampling plan and AQL

Test level : GB/T2828.1-2012The first part is according to the acceptance quality limit (AQL) retrieval batch inspection sampling plan, general inspection level Π level, CR class defect coefficient 0, MA defect rejection level AQL = 0.65, MI class defect rejection level AQL = 1.0; defect level please see 5.4.

2 Code table

Code	Code	Unit	Code	Code	Unit
	description			description	
N	Amount/pcs	pcs	D	Diameter	mm
L	Length	mm	Ħ	Depth	mm
W	Width	mm	DS	Distance	mm
S	Proportion	mm²	SS	Offset	mm

3 Test conditions

- 3.1 Sight distance and working hours: Sight distance should be 30-35cm, each side of the inspection time does not exceed 12s, the visual angle of 45-135 degrees;
- 3.2 Light: 2x40w cool white fluorescent lamp, chip should be from the lens surface 500-550mm, in order to make the bad appearance can be correctly found, the illumination should not be less than 500Lux;
 - 3.3 Visual inspection staff should be 1.0 (including corrected visual acuity) above, no color blindness, color weakness.

4 Appearance inspection standards

Test items	ludging standard	Inspection equipment	Defect level		
resciteriis	items Judging standard		MI	MA	CR
	When start the machine and process, all products have to check the appearance of the sample, the appearance of the sample is divided into qualified samples and limited samples.				
Check the sample	1: Qualified sample refers to the appearance and structure standard of the product which recognized by the client, the sample size should be confirmed before mass production;	Sample comparison , visual			√

1		Ī	Ī	
	2: The limited sample refers to the limit of a particular exceptionally developed sample. Limit the sample only for its specific point of exception to confirm; The priority is higher than the other criteria in this table. When there is a limited sample, the limit sample shall prevail.			
Raw edge	Not allowed to affect the size and assembly	Visual, point card	√	
Scratch	1: Non-optical surface and non-exposed surface scratches should be visually insignificant and the length is less than 1/10 of the maximum surface size.	Visual, point card, calipers	√	
Fingerprint	Fingerprints are not allowed on all products	Visual	√	
Foreign things, impurities	The product may not be attached to foreign objects, including oil, fiber, dregs of water gap and so on			√
Deformation	Insufficient filling shall not affect the appearance of the assembly and the exposed surfaces.	Visual, feeler		√
Poor ejection	Products may not appear bad ejection, including no convex top, thimble printed on the assembly surface shall not be higher than the product surface, non-assembled surface thimble height should not exceed the product size tolerances; thimble printing should be less than the product surface and no more than 0.3; thimble surface treatment should be consistent with the product side. Ejection strain: the optical surface and the appearance of the exposed surface after assembly are not allowed to have a strain, and the structural surface does not allow visual obvious strain.	Visual, point card	√	
Insufficient filling	Insufficient filling shall not affect the appearance of the assembly and the exposed surfaces , The signature sample shall prevail.	Visual, point card	√	
Shrink	When the entire surface of the product shrinks, the optical properties and dimensions must meet the requirements, and the visual will not significantly affect the appearance.Part shrink reference point defects	Visual, point card	√	
Flow marks、Welding line	 1: Product does not allow the presence of flow marks and welding lines unless the structure can not be avoided; 2: The remaining flow marks shall not appear in the optical surface, a single L ≤ 10mm, no more than two 	Visual	✓	

Bubble	No bubbles are allowed	Visual		√	
Foreign matter、Dark spots	Not obvious or D ≤ 0.3mm black spots and foreign bodies in the area of 100x100mm not more than 1; Exceeded foreign matter black spots is judged bad.	Visual, point card	V		
Damaged	No damage is allowed	Visual			√
Cold glue	Optical surface may not have cold glue, non- optical surface cold glue should meet the visual is not obvious.	Visual	√		
	1: Do not affect the product size, shall not penetrate the optical surface, the cut should be smooth;				
Bad incision	2: Laser cutting products, the optical surface burns shall not occur after the processing is completed. Beading must not affect product installation	Visual			√
	3: Three molds and hot runner gate shall not appear residue.				
Scrub	Scrub surface should be uniform, off the scrub phenomenon should not be obvious , A single off scrub imprint requires D \leq 1 mm and no more than 1 area within a 50x50 mm area	Visual		√	