

HERCULUX Chengdu HercuLux Photoelectric 恒坤光电 Technology Co.,Ltd

Product Approval

Approval number:


Customer:

Product: HK D75 Lens

Material Code: 1.01.91730

PN: HK-75@30-36_60-D12-21-1g-1

Manufacturer: Chengdu HercuLux Photoelectric Technology Co.,Ltd



	Supplier co	onfirmation		Client cor	nfirmation	
Proposed		DATE	Qualified□			
Project manager		DATE	Unqualified□		DATE	
Audit		DATE	Audit		DATE	
Approved		DATE	Approved		DATE	
Stamp		DATE	Stamp		DATE	

(Confirmation of acceptance by both parties must be signed and sealed)

Factory: Chengdu Shuangliu District, Iot industrial park 2 road HercuLux Photoelectric Park

Phone: 028-85887727 (801) 028-85887990 (801) Fax: 028-85887730 www.hkoptics.com
Sales Dept: Shenzhen Nanshan District Nanshan Cloud Valley Innovation Industrial Park Comprehensive Service Building,

TEL: 0755-2937 1541 FAX: 0755-2907 5140

*Approval In duplicate, for both supplier and customer.

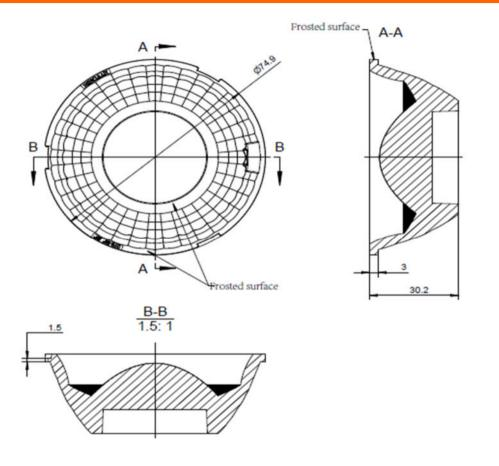


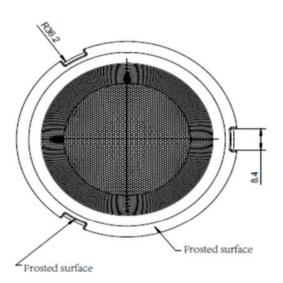
HERCULUX 恒坤光电 Product Approval

TEL: 0755-2937 1541 Date updated: 2020/3/14 FAX: 0755-2907 5140 www.hkoptics.com

Product Picture:	
PN:	HK-75@30-36_60-D12-21-1g-1
Size(L*W*H/Φ*H):	Ф:75mm; H:29.5mm
Material:	PMMA
Effiency:	\
Temperature(Topr):	-40°C to +80°C
FWHM:	36°-60°
Matched LES:	LED:D12(LUMINUS CXM-11)







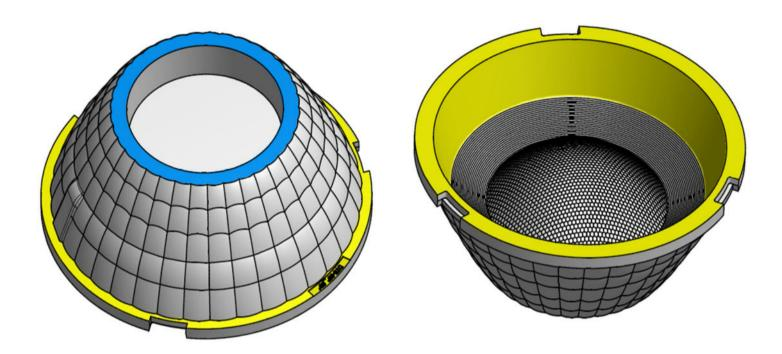
Technical remark:

- 1. The 3D map is not indicated for rounded corners and draft angle.
- 2. The dimensional tolerances are not specified according to GB/T 14486 2008 MT5.
- 3, The surface has no flash, shrinkage, bubbles and other defects.

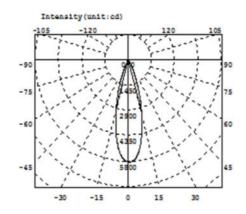
Optical design					ŀ	HK-75@30-36_60-D12-21-1g-1				
tructure desig				НК	HK D75 Lens 1.01.91730					
Review						umber of drawin qty v		we	ight	
Validation		Material:	PMMA		CDHK					

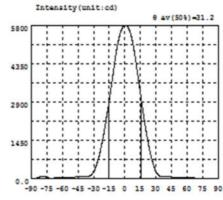
MT5 Tolerance	Basic size	<3	3∼10	24~65	65~140	140~250	250~	450	>450			
table (mm)	erance valu	±0.1	±0.15	±0.35	±0.50	±0.80	±1.2		±2.0			











Intensity data: (deg , cd) C0-180

λ	I	Α	I	λ	1	λ	I	λ	I	λ	I
-90.0	17.82	-58.5	49.42	-27.0	559.6	4.5	5610	36.0	85.49	67.5	35.15
-88.5	16.98	-57.0	51.71	-25.5	752.6	6.0	5419	37.5	83.85	69.0	33.04
-87.0	17.96	-55.5	54.02	-24.0	983.5	7.5	5160	39.0	82.08	70.5	30.99
-85.5	26.51	-54.0	56.45	-22.5	1258	9.0	4835	40.5	79.11	72.0	29.03
-84.0	40.01	-52.5	59.25	-21.0	1556	10.5	4459	42.0	76.42	73.5	27.19
-82.5	58.92	-51.0	62.67	-19.5	1875	12.0	4042	43.5	74.04	75.0	25.34
-81.0	80.29	-49.5	66.82	-18.0	2221	13.5	3629	45.0	71.75	76.5	23.34
-79.5	100.4	-48.0	71.15	-16.5	2585	15.0	3204	46.5	68.93	78.0	21.29
-78.0	104.1	-46.5	75.13	-15.0	2964	16.5	2788	48.0	65.64	79.5	19.42
-76.5	91.79	-45.0	78.62	-13.5	3366	18.0	2393	49.5	62.05	81.0	18.16
-75.0	67.07	-43.5	81.55	-12.0	3778	19.5	2022	51.0	58.68	82.5	16.88
-73.5	41.73	-42.0	84.04	-10.5	4205	21.0	1677	52.5	55.88	84.0	15.41
-72.0	32.19	-40.5	86.44	-9.0	4603	22.5	1355	54.0	53.69	85.5	14.49
-70.5	33.17	-39.0	89.17	-7.5	4957	24.0	1058	55.5	51.74	87.0	13.94
-69.0	34.34	-37.5	90.99	-6.0	5254	25.5	800.8	57.0	49.85	88.5	13.88
-67.5	36.13	-36.0	92.00	-4.5	5490	27.0	594.2	58.5	47.90	90.0	14.19
-66.0	38.08	-34.5	100.6	-3.0	5648	28.5	420.0	60.0	46.00		
-64.5	40.19	-33.0	130.5	-1.5	5751	30.0	274.2	61.5	43.97		
-63.0	42.40	-31.5	187.6	0.0	5790	31.5	178.4	63.0	41.90		
-61.5	44.66	-30.0	273.0	1.5	5793	33.0	120.7	64.5	39.70		
-60.0	47.02	-28.5	399.5	3.0	5727	34.5	93.08	66.0	37.41		

Electricity Parameter:

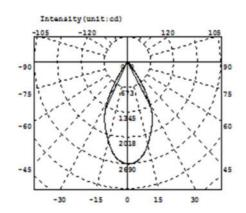
Current I: 0.1000A Power: 3.490W Voltage V: 34.90V PF: 1.000

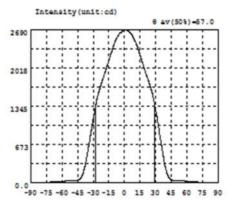
Optical Parameter (Distance=2.559m):

Diffuse angle: ((25%): 43.5deg((50%): 31.2deg((75%): 20.8deg((50%): 31.2deg Diffuse angle: ((25%): 43.5deg((50%): 31.3deg((75%): 20.9deg((50%): 31.3deg Imax=5796cd (C=0.0deg,G=1.0deg) C0-180Plane Imax= 5796cd(G=1.0deg)

CO-180Plane IO= 5790cd







Intensity data: (deg , cd) C0-180

λ	1	λ	1	λ	I	λ	1	λ	1	λ	I
-90.0	7.923	-58.5	31.99	-27.0	1422	4.5	2646	36.0	603.4	67.5	20.27
-88.5	7.974	-57.0	33.61	-25.5	1541	6.0	2618	37.5	439.8	69.0	18.36
-87.0	8.166	-55.5	35.29	-24.0	1643	7.5	2582	39.0	290.2	70.5	16.66
-85.5	8.422	-54.0	37.01	-22.5	1730	9.0	2532	40.5	184.0	72.0	15.23
-84.0	8.781	-52.5	38.71	-21.0	1814	10.5	2472	42.0	113.0	73.5	13.92
-82.5	9.165	-51.0	40.30	-19.5	1897	12.0	2404	43.5	72.89	75.0	12.52
-81.0	9.625	-49.5	41.90	-18.0	1979	13.5	2325	45.0	55.31	76.5	11.23
-79.5	10.15	-48.0	43.56	-16.5	2063	15.0	2239	46.5	50.25	78.0	11.01
-78.0	10.74	-46.5	45.80	-15.0	2151	16.5	2150	48.0	47.28	79.5	10.77
-76.5	11.49	-45.0	49.26	-13.5	2241	18.0	2061	49.5	44.97	81.0	10.41
-75.0	12.61	-43.5	58.20	-12.0	2324	19.5	1975	51.0	42.88	82.5	9.278
-73.5	14.06	-42.0	83.32	-10.5	2406	21.0	1892	52.5	40.88	84.0	9.135
-72.0	15.56	-40.5	135.8	-9.0	2478	22.5	1813	54.0	38.84	85.5	9.243
-70.5	17.24	-39.0	221.9	-7.5	2538	24.0	1732	55.5	36.71	87.0	9.458
-69.0	19.07	-37.5	336.5	-6.0	2585	25.5	1643	57.0	34.56	88.5	10.11
-67.5	21.10	-36.0	479.6	-4.5	2625	27.0	1539	58.5	32.59	90.0	10.24
-66.0	23.29	-34.5	633.9	-3.0	2648	28.5	1415	60.0	30.62		
-64.5	25.32	-33.0	793.8	-1.5	2670	30.0	1269	61.5	28.63		
-63.0	26.98	-31.5	958.8	0.0	2683	31.5	1108	63.0	26.61		
-61.5	28.59	-30.0	1122	1.5	2683	33.0	937.1	64.5	24.51		
-60.0	30.26	-28.5	1280	3.0	2671	34.5	766.9	66.0	22.38		

Electricity Parameter:

Current I: 0.1000A Power: 3.490W Voltage V: 34.90V PF: 1.000

Optical Parameter (Distance=2.559m):

Diffuse angle: @(25%): 69.4deg@(50%): 57.0deg@(75%): 36.1deg@(50%): 57.0deg
Diffuse angle: @(25%): 69.4deg@(50%): 57.0deg@(75%): 36.1deg@(50%): 57.0deg
Imax=2684cd (C=0.0deg,G=0.5deg)
CO-180Plane Imax= 2684cd(G=0.5deg)

C0-180Plane IO= 2683cd



			Standard size	Upper Size limit	Lowe size lin		Test result1	Test result2	Test result3	Test result4	_	Remarks
	OW		75				75.25	75.3	75.2	75.2		rest environment: In 20 °C -25
1.Size	S of loca	ting	30.2				30.21	30.21	30.2	30.2		°C environment to achieve
	D of loca	iting	3				3	3.08	3.1	3.1		thermal equilibrium after the test.
				Gate she	ar can r	not a	affect the a	ppearance	of the lamp)		
				See atta	chment	"Ap	pearance	Inspection	Standards"			
2.Appear	ance		See achment pearance	E		Ν	lo burr	No burr	No burr	No bu	rr	OK
Quality		In	spection andards"	_		No	o stains	No stains	No stains	No stai	ns	
3.Materia	ıl			PMMA	4			Color	Tra	nsparent		OK
	Testing I	_ED				LE	:D:D12(LU	IMINUS CX	(M-11)			
	compa	rable	to the sour	ce of the te	st, if it is	s re	quired to be	e out of ran	ge. Accord	ing to the h	neat d	issipation
	FWH	M					See light of	distribution	curve			
	1						31	31. 2	31. 1	31.4		
4.Optica I index	angle	9		57				57. 4	56. 7	57. 4	burr OK tains t OK is lens should be e heat dissipation be fully tested and	
	17 1						2.8	2.8	2.8	2.8		
	K-val	ue										
							89. 00%	88.00%	87. 00%	88. 00%		
	Efficie	ncy					93.00%	92.00%	92.00%	92.00%		
	Facula	See	the signatu	re sample			`				<u>I</u>	
Compre	hensive						<u> </u>	0	ualified			
judg	ment							Q	uaiiiieu			
_	marks:						alat a!-a	-h	و مروم و حاطان		ماط	
	l Number: Caliper 2		,	ength	IVIIVIA	pro	auct size	cnanges w	vitn tempe	erature ta	abie	
	atic H-Hei			nanges						→Size:	50mi	m
	ge M-Tool	-		(mm) 1	· T							
	ope P-Ne			•								
	k Gauge I			0.5				ADY				
	s Gauge E	=-		C								
	/isual. Ambient				0	1	10 20	30	40			
	ure on the	size							/ ° ~ '	`		
	oduct refe								(℃	,		
	e on the ri											
Precautio	ns:											

- 1. Wear clean gloves during lens assembly to prevent contamination of the lens surface.
- 2. Take the lens try to avoid touching the total reflection surface.
- 3. When the lens surface contamination, you can only gently wipe with soft cotton sticky neat neutral solvent, not allowed to wipe with industrial solvents.
- 4. The working temperature of the lens should be within the temperature limit of the lens material. Exceeding the temperature limit will cause damage to the lens and affect the service life of the lens.




Р	N	HK-75@30-36_60-D12-	21-1g-1	Product Name	HK D75	Lens	
Product	material	PMMA		Customer			
Package diagram Single Vacuum package Box package					kage	>	
Product	packing	6	A/ Box	4	PCS/Layer		
	p 9	9	Layer/Box	216	A/ Carton		
	NO.	Part No	Part name	Size	Dosage	Unit	Remarks
	1	2.07.0068	Blister box	23cm*21cm	36	BAG	
Deeleesin	2	2.08.0001	PE film	30cm*30cm	36	PCS	
Packagin g Materials	3	2.06.0005	Reel label paper	6.2cm*8cm	36	PCS	
Materials	4	2.06.0005	Box label paper	6.2cm*9.2cm	1	PCS	
	5	2.06.0003	big plate	46.8cm*42.8cm	10	PCS	
	6	2.06.0001	big carton	46.8cm*42.8cm*36c m	1	PCS	
Remarks		packing is not subject to this sp 4 bags for each layer and 5 baç			shall prevail (The	re are th	nree



Special notice

When gule pass through holes, columns and other structures, or part of the thin structure, will form a weld line. The product which uses multi-point injection welding line will appear because of the combination of sol, as shown below:

Syntneti



Please note:

The appearance of lines in the structure of the product as well as at the screw hole is a normal phenomenon, will not affect the actual use of the product, and can not be avoided at this stage.

The joint line will appear in the red line



Appearance inspection standards

1 Operating procedures

1.1.1Sampling standards, sampling plan and AQL

Test level : GB/T2828.1-2012The first part is according to the acceptance quality limit (AQL) retrieval batch inspection sampling plan, general inspection level Π level, CR class defect coefficient 0, MA defect rejection level AQL = 0.65, MI class defect rejection level AQL = 1.0; defect level please see 5.4.

2 Code table

Code	Code description	Unit	Code	Code description	Unit
N	Amount/pcs	pcs	D	Diameter	mm
L	Length	mm	Н	Depth	mm
W	Width	mm	DS	Distance	mm
S	Proportion	mm²	SS	Offset	mm

3 Test conditions

- 3.1 Sight distance and working hours: Sight distance should be 30-35cm, each side of the inspection time does not exceed 12s, the visual angle of 45-135 degrees;
- 3.2 Light: 2x40w cool white fluorescent lamp, the light source is 500-550mm away from the lens surface; in order to make the appearance defect can be correctly recognized, the illumination should be 500-1000Lux, and the observation time is 10 seconds.
 - 3.3 Visual inspection staff should be 1.0 (including corrected visual acuity) above, no color blindness, color weakness.

4 Appearance inspection standards

Test items	ludging standard	Inspection equipment	Defect level		
restitems	Judging standard	Testing method	MI		CR
	When start the machine and process, all products have to check the appearance of the sample, the appearance of the sample is divided into qualified samples and limited samples.				
Check the sample	1: Qualified sample refers to the appearance and structure standard of the product which recognized by the client, the sample size should be confirmed before mass production;	Sample comparison , visual			√

1		1	Ī	1	
	2: The limited sample refers to the limit of a particular exceptionally developed sample. Limit the sample only for its specific point of exception to confirm; The priority is higher than the other criteria in this table. When there is a limited sample, the limit sample shall prevail.				
Raw edge	Not allowed to affect the size and assembly	Visual, point card		√	
Scratch	1: Non-optical surface and non-exposed surface scratches should be visually insignificant and the length is less than 1/10 of the maximum surface size.	Visual, point card, calipers		√	
Fingerprint	Fingerprints are not allowed on all products	Visual		√	
Foreign objects, black spots, white spots	The product may not be attached to foreign objects, including oil, fiber, dregs of water gap and so on				√
Deformation	Insufficient filling shall not affect the appearance of the assembly and the exposed surfaces.	Visual, feeler			√
Poor ejection	Products may not appear bad ejection, including no convex top, thimble printed on the assembly surface shall not be higher than the product surface, non-assembled surface thimble height should not exceed the product size tolerances; thimble printing should be less than the product surface and no more than 0.3; thimble surface treatment should be consistent with the product side. Ejection strain: the optical surface and the appearance of the exposed surface after assembly are not allowed to have a strain, and the structural surface does not allow visual obvious strain.	Visual, point card		√	
Insufficient filling	Insufficient filling shall not affect the appearance of the assembly and the exposed surfaces, The signature sample shall prevail.	Visual, point card		√	
Shrink	When the entire surface of the product shrinks, the optical properties and dimensions must meet the requirements, and the visual will not significantly affect the appearance.Part shrink reference point defects	Visual, point card		√	
Flow marks、Welding line	 1: Product does not allow the presence of flow marks and welding lines unless the structure can not be avoided; 2: The remaining flow marks shall not appear in the optical surface, a single L ≤ 10mm, no more than two 	Visual		٧	

Bubble	No bubbles are allowed	Visual		√	
Foreign objects, black spots, white spots	Not obvious or D ≤ 0.3mm black spots and foreign bodies in the area of 100x100mm not more than 1; Exceeded foreign matter black spots is judged bad.	Visual, point card	V		
Damaged	No damage is allowed	Visual			√
Cold glue	Optical surface may not have cold glue, non- optical surface cold glue should meet the visual is not obvious.	Visual	√		
	1: Do not affect the product size, shall not penetrate the optical surface, the cut should be smooth;				
Bad incision	2: Laser cutting products, the optical surface burns shall not occur after the processing is completed. Beading must not affect product installation	Visual			√
	3: Three molds and hot runner gate shall not appear residue.				
Scrub	Scrub surface should be uniform, off the scrub phenomenon should not be obvious , A single off scrub imprint requires D \leq 1 mm and no more than 1 area within a 50x50 mm area	Visual		√	