

## HERCULUX Chengdu HercuLux Photoelectric 恒坤光电 Technology Co.,Ltd

### **Product Approval**

#### Approval number:

Customer:

Product: HK 6in1-Projection lamp lens

Material Code: 1.02.91911

PN: HK-50@09-20X100-5050-#0-1g-6

Synthetic information: 1.07.81402\_HK-257@02-0221-S

Manufacturer: Chengdu HercuLux Photoelectric Technology Co.,Ltd



	Supplier confirmation			Client confirmation				
Proposed		DATE		Qualified□				
Project manager		DATE		Unqualified□		DATE		
Audit		DATE		Audit		DATE		
Approved		DATE		Approved		DATE		
Stamp		DATE		Stamp		DATE		

( Confirmation of acceptance by both parties must be signed and sealed )

Factory: Chengdu Shuangliu District, Iot industrial park 2 road HercuLux Photoelectric Park

Phone: 028-85887727 (801) 028-85887990 (801) Fax: 028-85887730 www.hkoptics.com
Sales Dept: Shenzhen Nanshan District Nanshan Cloud Valley Innovation Industrial Park Comprehensive Service Building,

TEL: 0755-2937 1541 FAX: 0755-2907 5140

\*Approval In duplicate, for both supplier and customer.

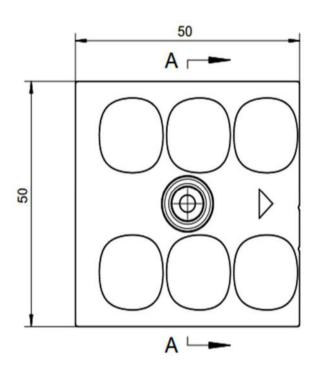


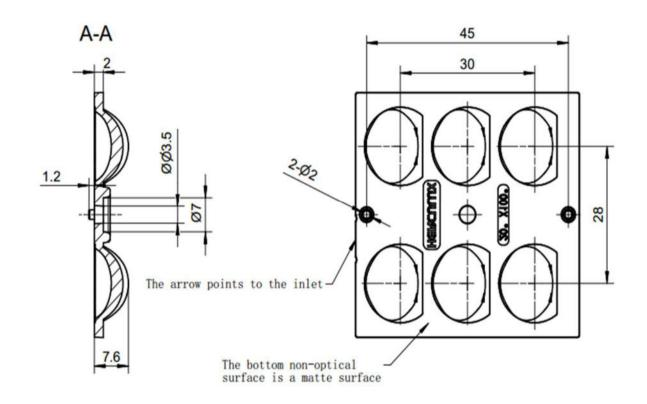
# HERCULUX 恒坤光电 Product Approval

TEL: 0755-2937 1541 Date updated: 2019/11/19 FAX: 0755-2907 5140 www.hkoptics.com

Product Picture:	
PN:	HK-50@09-20X100-5050-#0-1g-6
Size(L*W*H/Φ*H):	L:50mm*W:50mm*H:09mm
Material:	PC
Material: Effiency:	PC ≥88%
Effiency:	≥88%





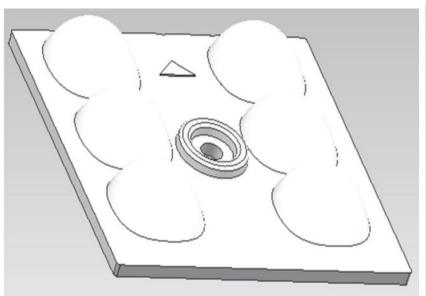


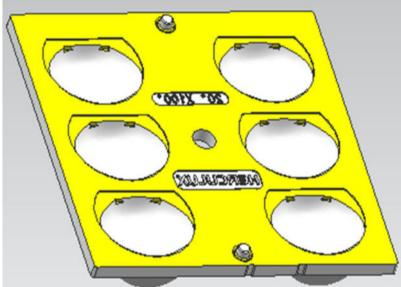
#### Technical Requirement:

- 1. The surface don't have any defects of flash, shrink and bubble.
- 2. The uncharted fillet and pattern draft subject to the 3D drawing.
- 3. The uncharted dimensional tolerance subject to the 3D drawing.

ptical Design			HK-50@09-20X100-5050-#0-1g-6		1. 02. 91911	
ructure Desi	gn	HK 6in1-Projection lamp lens	Pages Qty		Weight	
Assess			2			
Authorized		Material:PC		CDHK		

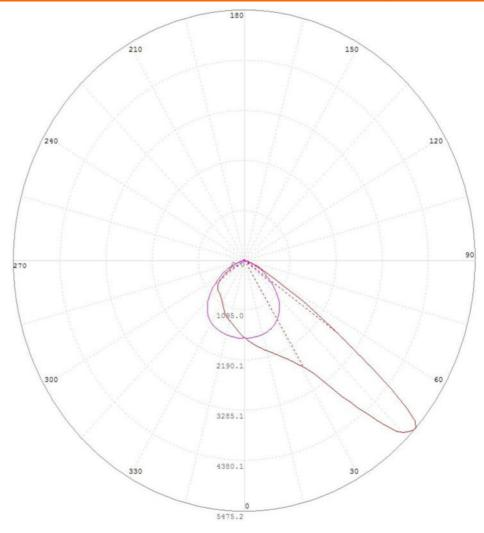














			Oteradend	Llana	1		T4	T4	T 4	T4	Jud	
			Standard size	Upper Size limit	Lov size	-	Test result1	Test result2	Test result3	Test result4	gme nt	Remarks
	width	ı	50	50. 1	49	. 7	49.83	49.88	50	49.83	OK	
	The thicknes	s of	2	2.2	1.	95	2.08	2.09	2.03	2.05	ОК	Test
	The aperture		3.5	3. 65	3.	35	3.52	3.5	3.46	3.44	OK	environment:
4.0:	Position column position column diameter		1.2	1. 35	0.	85	1.08	1.1	1.1	1.04	OK	In 20 ℃ -25 ℃
1.Size			2	2. 1	1.	85	1.95	1.96	1.95	1.95	ОК	environment to achieve thermal equilibrium
	positi colum spacir	on n	45	45. 2	44	. 8	45.06	45.03	45.05	45.05	ОК	after the test.
				Gate she	ar car	not a	affect the a	ppearance	of the lamp	)		
				See atta	chme	nt "Ap	pearance	Inspection	Standards"			
2.Appear	rance		See achment pearance	Е —		١	lo burr	No burr	No burr	No bu	rr	ОК
Quality	Insp		spection andards"			o stains	No stains	No stains	No stains		OK	
3.Materia	al			PC			Color	Transparent			OK	
	Testing I	LED		5050								
	FWH	M					See light	distribution	curve			
4.Optica	Angle	Э				23. 1°	_				OK	
I index	_						X104.4° 90%			OK		
	Facula	Effiency Soo the o		ignature sample			,					OIX
Compre	ehensive	000	unc signatu	- Sample								
	ment			Qualified								
					PC	prod	luct size ch	anges wit	h tempera	ture table	2	
				Lengt				-	•			
Remarks	<b>6:</b>			change	0.9					→ Si	ze: 5	Omm
	Number: V			(mm	0.7				_/	_ <b>=</b> _Si		
	D-Quadra				0.6	+						
Height Gauge M-Tool Microscope P-Needle T-					0.5	+		_/		<del>-</del> Si		5.000000000
Thick Gauge R-Radius					0.4	+				- <b>■</b> -Si	ze: 2	00mm
Gauge E-Visual.					0.3				-	-⊠-Si	ze: 2	50mm
2. Ambient temperature on the size of the product refer					0.2					<b>-</b> →-Si	ze: 3	00mm
to the table on the right			,101		0.1			-				
					0	0	10	20	30 40	)		
										(℃)		
Precautions.												

#### Precautions:

- 1、Wear clean gloves during lens assembly to prevent contamination of the lens surface.
- Take the lens try to avoid touching the total reflection surface.
   When the lens surface contamination, you can only gently wipe with soft cotton sticky neat neutral solvent, not allowed to wipe with industrial solvents.




PI	N	HK-50@09-20X100-5050-	-#0-1g-6	Product Name	HK 6in1-Projection	on lamp	lens		
Product	material	PC		Customer					
Package diagram		Single Vacuu	ım package	Box pac	ckage	>			
Product	packing	24	A/box	4	Box/layer				
	Jan J	14	Layer/the box	1344	A/the box				
	NO.	Material Code	Item name	Specification	Single box usage	Unit	Remarks		
	1	2. 07. 0049	Blister box	23cm*21cm	56	PCS			
	2	2. 08. 0001	PE film	25cm*27cm	56	Block			
Packagin g Materials	3	2. 06. 0005	inside the	62mm*42mm	56	Piece			
ivialeriais	4	2. 06. 0005	inside the	62mm*70mm	1	Piece			
	4	2. 06. 0003	large clapboard	46cm*42cm	15	PCS			
	4	2. 06. 0011	large carton	48cm*44cm*37cm	1	PCS			
Remarks	Scattered packaging is not restricted by this specification, the customer has the requirements of the customer shall prevail								



#### Special notice

When gule pass through holes, columns and other structures, or part of the thin structure, will form a weld line. The product which uses multi-point injection welding line will appear because of the combination of sol, as shown below:



#### Please note:

The appearance of lines in the structure of the product as well as at the screw hole is a normal phenomenon, will not affect the actual use of the product, and can not be avoided at this stage.



#### Appearance inspection standards

#### 1 Operating procedures

1.1.1Sampling standards, sampling plan and AQL

Test level: GB/T2828.1-2012The first part is according to the acceptance quality limit (AQL) retrieval batch inspection sampling plan, general inspection level  $\Pi$  level, CR class defect coefficient 0, MA defect rejection level AQL = 0.65, MI class defect rejection level AQL = 1.0; defect level please see 5.4.

2 Code table

Code	Code description	Unit	Code	Code description	Unit
N	Amount/pcs	pcs	D	Diameter	mm
L	Length	mm	Н	Depth	mm
W	Width	mm	DS	Distance	mm
S	Proportion	mm²	SS	Offset	mm

#### 3 Test conditions

- 3.1 Sight distance and working hours: Sight distance should be 30-35cm, each side of the inspection time does not exceed 12s, the visual angle of 45-135 degrees;
- 3.2 Light: 2x40w cool white fluorescent lamp, the light source is 500-550mm away from the lens surface; in order to make the appearance defect can be correctly recognized, the illumination should be 500-1000Lux, and the observation time is 10 seconds.
- 3.3 Visual inspection staff should be 1.0 (including corrected visual acuity) above, no color blindness, color weakness.

#### 4 Appearance inspection standards

Testitome	hidrian standard	Inspection equipment	Defect level		
Test items	Judging standard	Testing method	MI	MA	CR
	When start the machine and process, all products have to check the appearance of the sample, the appearance of the sample is divided into qualified samples and limited samples.				
Check the sample	Qualified sample refers to the appearance and structure standard of the product which recognized by the client, the sample size should be confirmed before mass production;	Sample comparison , visual			√
	2: The limited sample refers to the limit of a particular exceptionally developed sample. Limit the sample only for its specific point of exception to confirm; The priority is higher than the other criteria in this table. When there is a limited sample, the limit sample shall prevail.				

	T	1			1
Raw edge	Not allowed to affect the size and assembly	Visual, point card		√	
Scratch	Non-optical surface and non-exposed surface scratches should be visually insignificant and the length is less than 1/10 of the maximum surface size.	Visual, point card, calipers		V	
Fingerprint	Fingerprints are not allowed on all products	Visual		√	
Foreign things, impurities	The product may not be attached to foreign objects, including oil, fiber, dregs of water gap and so on				<b>√</b>
Deformation	Insufficient filling shall not affect the appearance of the assembly and the exposed surfaces.	Visual, feeler			<b>√</b>
Poor ejection	Products may not appear bad ejection, including no convex top, thimble printed on the assembly surface shall not be higher than the product surface, non-assembled surface thimble height should not exceed the product size tolerances; thimble printing should be less than the product surface and no more than 0.3; thimble surface treatment should be consistent with the product side.  Ejection strain: the optical surface and the appearance of the exposed surface after assembly are not allowed to have a strain, and the structural surface does not allow visual obvious strain.	Visual, point card		<b>√</b>	
Insufficient filling	Insufficient filling shall not affect the appearance of the assembly and the exposed surfaces , The signature sample shall prevail.	Visual, point card		<b>√</b>	
Shrink	When the entire surface of the product shrinks, the optical properties and dimensions must meet the requirements, and the visual will not significantly affect the appearance.Part shrink reference point defects	Visual, point card		<b>V</b>	
Flow marks、Welding line	Product does not allow the presence of flow marks and welding lines unless the structure can not be avoided;      The remaining flow marks shall not appear in the optical surface, a single L ≤ 10mm, no more than two	Visual		V	
Bubble	No bubbles are allowed	Visual		√	
Foreign objects, black spots, white spots	Not obvious or D ≤ 0.3mm black spots and foreign bodies in the area of 100x100mm not more than 1; Exceeded foreign matter black spots is judged bad.	Visual, point card	<b>√</b>		
Damaged	No damage is allowed	Visual			√
Cold glue	Optical surface may not have cold glue, non- optical surface cold glue should meet the visual is not obvious.	Visual	<b>√</b>		
	Do not affect the product size, shall not penetrate the optical surface, the cut should be smooth;				
Bad incision	2: Laser cutting products, the optical surface burns shall not occur after the processing is completed. Beading must not affect product installation	Visual			√
	3: Three molds and hot runner gate shall not appear residue.				
Scrub	Scrub surface should be uniform, off the scrub phenomenon should not be obvious , A single off scrub imprint requires D $\leq$ 1 mm and no more than 1 area within a 50x50 mm area	Visual		<b>V</b>	