

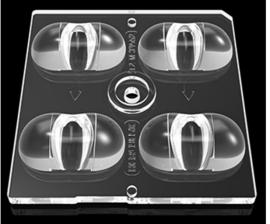
## HERCULUX Chengdu HercuLux Photoelectric 恒坤光电 Technology Co.,Ltd Product Approval

Approval number :

Customer :

Manufacturer : Chengdu HercuLux Photoelectric Technology Co.,Ltd

PN	Code	Product
HK-JZ-50@08-150X80-7070-#0-1g-	1.02.33552	HK-Matrix 4合1 150X80 Lens(T2-
4_PMMA	-S_PMMA	M)(PMMA)



# This is the experimental model

	Supplier confirmation			Client confirmation			
Proposed		DATE		Qualified□		0.475	
Project manager		DATE		Unqualified□		DATE	
Audit		DATE		Audit		DATE	
Approved		DATE		Approved		DATE	
Stamp		DATE		Stamp		DATE	

(Confirmation of acceptance by both parties must be signed and sealed)

Factory: Chengdu Shuangliu District, Iot industrial park 2 road HercuLux Photoelectric ParkPhone : 028-85887727 ( 801 )028-85887990 ( 801 )Fax : 028-85887730http://www.herculux.com/Sales Dept: Shenzhen NanshanDistrict Nanshan Cloud Valley Innovation Industrial Park Comprehensive Service Building, 501-TEL: 0755-2937 1541FAX: 0755-2907 5140

\*Approval In duplicate, for both supplier and customer.

# Disclaimer



Please use this product within the permitted range and environment according to the structure and material of the product. If the usage exceeds the recommended value, please test and verify by yourself. If the product is damaged due to out-of-range use, our company will not be responsible for the warranty.

## Product material:

Customized products: The specifications and models of materials used are subject to the agreement between the two parties.

Conventional products: As a product that we continuously research and improve, under the premise of ensuring the quality and availability of the product, our company reserves the right to change the material. If the material specification and model change, without prior notice.

## product data:

The measurement data and dimensional tolerances of the 2D drawings in the product data sheet of this acknowledgement are for reference only, and the final size shall prevail in kind.

The measurement data presented in this acknowledgment is a performance test of the product based on our company's internal test conditions and quality requirements, and the reported data is a typical value of the average results of multiple measurements. Therefore, in some cases, the actual product may deviate from the data provided. We reserve the right to notify you in advance of this data.

## Product changes and improvements:

Changes and improvements of customized products are subject to the agreement between the two parties in the contract or technical documents.

As the conventional products that we continue to research and improve, our company reserves the right to make technical changes to its products, and reserves the right to make changes to data resulting from improvements withou t prior notice.

## **Operation cautions:**

1. Please wear clean gloves during product assembly to prevent product surface contamination.

2. Try to avoid touching the optical surface of the lens when taking the lens.

3. When the surface of the product is polluted, please wipe it gently with a soft cotton cloth dipped in analytically pure neutral solvent. It is forbidden to use industrial solvents (alcohol, isopropanol, acetone, ether, toluene, xylene, carbon tetrachloride, MMA monomerm, etc.) wipe.



http://www.herculux.com/

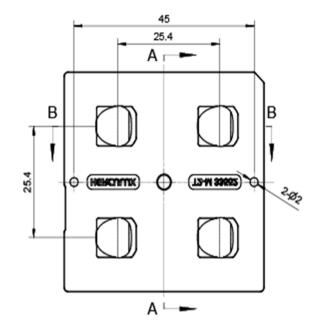
Date updated: 2023/6/16

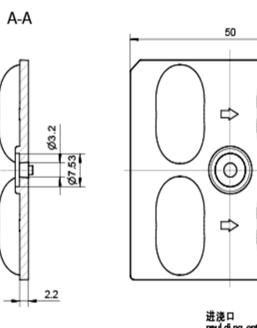
Product Picture:	
Size(L*W*H/Φ*H):	L:50mm*W:50mm*H:8mm
Material:	РММА
Effiency:	λ
Temperature(Topr):	Material extreme temperature resistance : -40°C to +100°C long-term use temperature : -40°C to +80°C
FWHM:	150°X80°
Matched LES:	7070
Recommended MAX power:	/

## 2D drawing



50

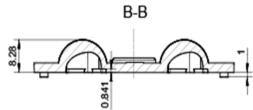






50

 $\Rightarrow$ 



10~24

±0.2

24~65

±0.35

65~140

±0.50

#### Technical remark:

MT5

Tolerance

table

Basic size

lerance va

2. The dimensional tolerances are not specified according to	GB/T 14486 2008 MT5.
--	----------------------

3, The surface has no flash, shrinkage, bubbles and other defects.

<3

±0.1

\*4. When the lamp adopts rubber ring for waterproofing: the roughness of the contact surface between the radiator and the rubber ring is required: Ra<3.2 $\mu m$ 

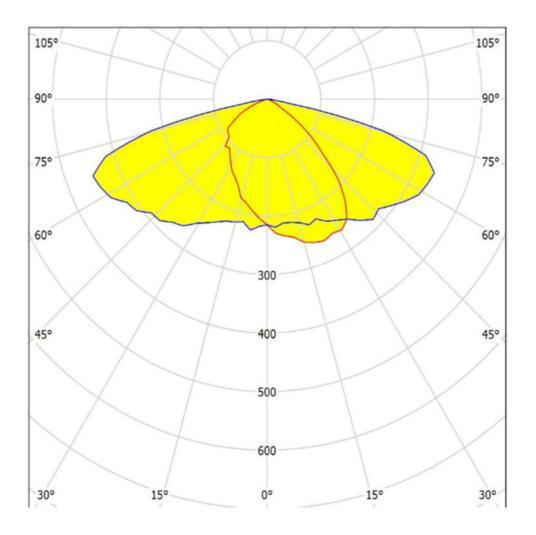
3~10

±0.15

	Optical	design							HK-JZ-	-50@(	08-150X80-7	070-#	0-1g-
								4 PMMA					
	Structur	ructure desigr		HK-Matrix 4 (T2-M		1.02.	33552-S_PN	/MA					
	Review				-		mber of	drawi	qty	we	ight		
	Valid	ation					Material:	PMMA			CDHK		
140~	~250	250 250~450 >450		450									
±0	.80	±1	2	±2	2.0								

IES——

## HERCULUX <sup>恒坤光电</sup>



## Sample parameter test HK-Matrix 4合1 150X80 Lens (T2-M) (PMMA)

#### 

			Standard size	Upper Size limit	Lowe size limit	l est	Test result2	Test result3	Test result4	Test result5	Test result6	Test result7	Test result8	Judgm ent	Remarks
	Posi th colu	е	45.00			45.10	$\sum_{i=1}^{n}$	$\sum$	$\backslash$				$\sum_{i=1}^{n}$	$\sum$	Test environmen : In 20 ℃ -
1.Size	diam	leter	2.00	$\sum$	$\sum$	2.01	$\sum$	$\sum$	$\sum$	$\sum$	$\sum$	$\sum$	$\sum$	$\sum$	25 ℃ environment to achieve
	Len	gth	50.00		$\sum$	50.04	$\sum$	$\sum$	$\sum$	$\sum$	$\sum$	$\sum$	$\sum$	$\sum$	thermal equilibrium after the
	Wio	dth	50.00	$\searrow$	$\overline{}$	50.02	$\sum$	$\sum$	$\sum$	$\searrow$	$\overline{\ }$	$\searrow$	$\backslash$	$\sum$	test.
					(	Gate shear	can not a	affect the	appeara	ance of th	ie lamp				
						See attach	iment "Ap	opearanc	e Inspec	tion Stan	dards"				
2.Appeara	ince	atta	See achment bearance	E		No bu	ırr	No	burr	No	burr		No burr		ОК
Quality			pection ndards"			No sta	ins	No s	tains	No s	tains	1	No stains	8	
3.Material				PM	IMA			Co	olor		Tr	anspare	nt		OK
	Tes	ting L	ED						7070						
						of the use				of range uld be fu					
4.Optical index	of the		p and the a		ditions ributior	of the use		nent, the Test							
•	of the	e lam WHM	p and the a	actual con e light disti	ditions ributior	of the use	environn Test	nent, the Test	lens sho Test	uld be fu Test	lly tested Test	and tes	ted to pr Test		
•	of the	e lam WHM angle	p and the a	actual con e light disti	ditions ributior	of the use	environn Test	Test result3	lens sho Test result4	uld be fu Test	Ily tested Test result6	and tes	ted to pr Test		
•	of the	e lam WHM angle ficience	p and the a	actual con e light disti	ditions ributior	of the use	environn Test	Test result3	lens sho Test result4	Test result5	Ily tested Test result6	and tes	ted to pr Test		
index	of the	e lam WHM angle ficience	p and the a	actual con e light disti	ditions ributior	of the use	environn Test	Test result3 See th	lens sho Test result4 e signatu Qualifie	Test result5 ure samp	Ily testec Test result6	Test result7	ted to pr		

Precautions:

1. Please wear clean gloves during the lens assembly process to prevent the lens surface from being contaminated.

2. Try to avoid touching the total reflection surface when taking the lens.

3. The lens surface is contaminated. Only use a soft cotton cloth dipped in analytically pure neutral solvent to wipe gently. Do not wipe with industrial solvents (alcohol, isopropanol, acetone, ether, toluene, xylene, carbon tetrachloride, MMA Body, etc.).

4. The working temperature of the lens should be within the temperature resistance limit of the lens material. Exceeding the temperature resistance limit will cause the lens to crack or melt and affect the service life of the lens. It is recommended that the upper surface temperature of the LED colloid should be less than 120 degrees.

## Packaging Information




PI	N	HK-JZ-50@08-150X80-7070-#0	)-1g-4_PMMA	Product Name	HK-Matrix 4合1 150 M)(PM	0X80 Le 1MA )	ns (T2-
Product	material			PMMA			
Package diagram		Single Vac	cuum packa	ge Bo	Dx package	$\geq$	>
Product	packing	24	A/ Box	4	pcs/Layer		
		14	Layer/Box	1344	A/ Carton		
	NO.	Part No	Part name	Size	Dosage	Unit	Remarks
	1	2.07.0049	Blister box	23cm*21cm	56	BAG	
Daakagin	2	2.08.0001	PE film	30cm*30cm	56	PCS	
Packagin g Materials	3	2.06.0005	Reel label paper	6.2cm*8cm	56	PCS	
waterials	4	2.06.0005	Box label paper	6.2cm*9.2cm	1	PCS	
	5	2.06.0003	big plate	46.8cm*42.8cr	n 15	PCS	
	6	2.06.0015	big flat carton	48cm*44cm*19c	cm 1	PCS	
Remarks		The loose packing is not subjec	t to this specif	ication. Customer'	s requirements shall	orevail	

## Special notice

When gule pass through holes, columns and other structures, or part of the thin structure, will form a weld line. The product which uses multi-point injection welding line will appear because of the combination of sol, as shown below:

Syntneti



Please note :

The appearance of lines in the structure of the product as well as at the screw hole is a normal phenomenon, will not affect the actual use of the product, and can not be avoided at this stage.



### Appearance inspection standards

#### 1 Operating procedures

1.1.1Sampling standards, sampling plan and AQL

Test level : GB/T2828.1-2012The first part is according to the acceptance quality limit (AQL) retrieval batch inspection sampling plan, general inspection level  $\Pi$  level, CR class defect coefficient 0, MA defect rejection level AQL = 0.65, MI class defect rejection level AQL = 1.0; defect level please see 5.4.

2 Code table

Code	Code description	Unit	Code	Code description	Unit
N	Amount/pcs	pcs	D	Diameter	mm
L	Length	mm	Н	Depth	mm
W	Width	mm	DS	Distance	mm
S	Proportion	mm²	SS	Offset	mm

#### 3 Test conditions

3.1 Sight distance and working hours: Sight distance should be 30-35cm, each side of the inspection time does not exceed 12s, the visual angle of 45-135 degrees;

3.2 Light: 2x40w cool white fluorescent lamp, the light source is 500-550mm away from the lens surface; in order to make the appearance defect can be correctly recognized, the illumination should be 500-1000Lux, and the observation time is 10 seconds.

3.3 Visual inspection staff should be 1.0 (including corrected visual acuity) above, no color blindness, color weakness.

#### 4 Appearance inspection standards

Test items	ludging stondard	Inspection equipment	Defec	t level	
restitents	Judging standard	Testing method	МІ	MA	CR
	When start the machine and process, all products have to check the appearance of the sample, the appearance of the sample is divided into qualified samples and limited samples.				
Check the sample	1: Qualified sample refers to the appearance and structure standard of the product which recognized by the client, the sample size should be confirmed before mass production;	Sample comparison , visual			V

2: The limited sample refers to the limit of a particular exceptionally developed sample. Limit the sample only for its specific point of exception to confirm; The priority is higher than the other criteria in this table. When there is a limited sample, the limit sample shall prevail.				
Not allowed to affect the size and assembly	Visual, point card		V	
1: Non-optical surface and non-exposed surface scratches should be visually insignificant and the length is less than 1/10 of the maximum surface size.	Visual, point card, calipers		V	
Fingerprints are not allowed on all products	Visual		V	
The product may not be attached to foreign objects, including oil, fiber, dregs of water gap and so on				V
Insufficient filling shall not affect the appearance of the assembly and the exposed surfaces.	Visual, feeler			V
Products may not appear bad ejection, including no convex top, thimble printed on the assembly surface shall not be higher than the product surface, non-assembled surface thimble height should not exceed the product size tolerances; thimble printing should be less than the product surface and no more than 0.3; thimble surface treatment should be consistent with the product side. Ejection strain: the optical surface and the appearance of the exposed surface after assembly are not allowed to have a strain, and the structural surface does not allow visual obvious strain.	Visual, point card		V	
Insufficient filling shall not affect the appearance of the assembly and the exposed surfaces, The signature sample shall prevail.	Visual, point card		V	
When the entire surface of the product shrinks, the optical properties and dimensions must meet the requirements, and the visual will not significantly affect the appearance.Part shrink reference point defects	Visual, point card		V	
<ol> <li>Product does not allow the presence of flow marks and welding lines unless the structure can not be avoided;</li> <li>The remaining flow marks shall not appear in the optical surface, a single L ≤ 10mm, no more than two</li> </ol>	Visual		V	
	particular exceptionally developed sample. Limit the sample only for its specific point of exception to confirm; The priority is higher than the other criteria in this table. When there is a limited sample, the limit sample shall prevail. Not allowed to affect the size and assembly 1: Non-optical surface and non-exposed surface scratches should be visually insignificant and the length is less than 1/10 of the maximum surface size. Fingerprints are not allowed on all products The product may not be attached to foreign objects, including oil, fiber, dregs of water gap and so on Insufficient filling shall not affect the appearance of the assembly and the exposed surfaces. Products may not appear bad ejection, including no convex top, thimble printed on the assembly surface shall not be higher than the product surface, non-assembled surface thimble height should not exceed the product size tolerances; thimble printing should be less than the product surface and no more than 0.3; thimble surface freatment should be consistent with the product side. Ejection strain: the optical surface and the appearance of the exposed surface after assembly are not allowed to have a strain, and the structural surface does not allow visual obvious strain. Insufficient filling shall not affect the appearance of the assembly and the exposed surfaces , The signature sample shall prevail. When the entire surface of the product shrinks, the optical properties and dimensions must meet the requirements, and the visual will not significantly affect the appearance.Part shrink reference point defects 1 : Product does not allow the presence of flow marks and welding lines unless the structure can not be avoided; 2: The remaining flow marks shall not appear in the optical surface, a single L ≤ 10mm, no	particular exceptionally developed sample. Limit the sample only for its specific point of exception to confirm; The priority is higher than the other criteria in this table. When there is a limited sample, the limit sample shall prevail.Visual, point cardNot allowed to affect the size and assemblyVisual, point cardVisual, point card1: Non-optical surface and non-exposed surface scratches should be visually insignificant and the length is less than 1/10 of the maximum surface size.VisualFingerprints are not allowed on all productsVisualThe product may not be attached to foreign objects, including oil, fiber, dregs of water gap and so onVisual, feelerProducts may not appear bad ejection, including no convex top, thimble printed on the assembly surface shall not be higher than the product surface, non-assembled surface thimble height should not exceed the product size tolerances; thimble printing should be consistent with the product surface and the appearance of the assembly and the exposed surfaces.Visual, point cardEjection strain: the optical surface and the appearance of the exposed surface after assembly are not allowed to have a strain, and the structural surface of the product shall not affect the appearance of the assembly and the exposed surfaces , The signature sample shall prevail.Visual, point cardWhen the entire surface of the product shall not affect the appearance. Part shrink reference point defectsVisual, point card1: Product does not allow the presence of flow marks and welding lines unless the structure can not be avoided;Visual2: The remaining flow marks shall not appear in the o	particular exceptionally developed sample. Limit the sample only for its specific point of exception to confirm;       Visual, point card         Not allowed to affect the size and assembly       Visual, point card         1: Non-optical surface and non-exposed surface scratches should be visually insignificant and the length is less than 1/10 of the maximum surface size.       Visual, point card, calipers         Fingerprints are not allowed on all products       Visual         The product may not be attached to foreign objects, including oil, fiber, dregs of water gap and so on       Visual, feeler         Products may not appear bad ejection, including no convex top, thimble printed on the assembly surface shall not affect the appearance of the assembly and the exposed surfaces.       Visual, feeler         Products may not appear bad ejection, including no convex top, thimble printed on the assembly surface shall not exceed the product size tolerances; thimble printed on nore than 0.3; thimble surface treatment should be less than the product surface and the appearance of the exposed surface after assembly are not allowed to have a strain, and the structural surface does not allow visual obvious strain.       Visual, point card         Insufficient filling shall not affect the appearance of the assembly and the exposed surfaces. The signature sample shall prevail.       Visual, point card         Insufficient filling shall not affect the appearance. Part shrink reference point defects       Visual, point card         1: Product does not allow the presence of flow marks and welding lines unless the structure can not be avoided;       Visual, point card	particular exceptionally developed sample. Limit the sample only for its specific point of exception to confirm; The priority is higher than the other criteria in this table. When there is a limited sample, the limit sample shall prevail.       Visual, point card       ✓         Not allowed to affect the size and assembly       Visual, point card, calipers       ✓         1: Non-optical surface and non-exposed surface scratches should be visually insignificant and the length is less than 1/10 of the maximum surface size.       Visual, point card, calipers       ✓         Fingerprints are not allowed on all products       Visual, point card, calipers       ✓         Insufficient filling shall not affect the appearance of the assembly and the exposed surfaces.       Visual, feeler       ✓         Product may not appear bad ejection, including no convex top, thimble printed on more than 0.3; thimble printed on surface thimble height should not exceed the appearance of the exposed surface and the appearance of the exposed surface and surface thimble priotic and sufficient filling shall not affect the appearance of the assembly and the exposed surfaces, The signature sample shall prevail.       Visual, point card       ✓         Insufficient filling shall not affect the appearance.Part shrink reference point defects       Visual, point card       ✓         1: Product does not allow the presence of flow marks and welding lines unless the structure can not be avoided;       V

Bubble	No bubbles are allowed	Visual		√	
Foreign objects, black spots, white spots	Not obvious or D ≤ 0.3mm black spots and foreign bodies in the area of 100x100mm not more than 1; Exceeded foreign matter black spots is judged bad.	Visual, point card	$\checkmark$		
Damaged	No damage is allowed	Visual			$\checkmark$
Cold glue	Optical surface may not have cold glue, non- optical surface cold glue should meet the visual is not obvious.	Visual	$\checkmark$		
	1: Do not affect the product size, shall not penetrate the optical surface, the cut should be smooth;				
Bad incision	2: Laser cutting products, the optical surface burns shall not occur after the processing is completed. Beading must not affect product installation	Visual			V
	3: Three molds and hot runner gate shall not appear residue.				
Scrub	Scrub surface should be uniform, off the scrub phenomenon should not be obvious , A single off scrub imprint requires $D \le 1$ mm and no more than 1 area within a 50x50 mm area	Visual		V	