

# HERCULUX Chengdu HercuLux Photoelectric 恒坤光电 Technology Co.,Ltd Product Approval

Approval number :

Customer :

Manufacturer : Chengdu HercuLux Photoelectric Technology Co.,Ltd

PN	Code	Product
HK-JZ-50@09-40X60-5050-00-1g-4-L	1.02.23268	atrix 4 is 1- 40X60 degree street lamp l



	Supplier co	onfirmation	Client confirmation				
Proposed		DATE	Qualified□				
Project manager		DATE	Unqualified□		DATE		
Audit		DATE	Audit		DATE		
Approved		DATE	Approved		DATE		
Stamp		DATE	Stamp		DATE		

( Confirmation of acceptance by both parties must be signed and sealed )

 Factory: Chengdu Shuangliu District, Iot industrial park 2 road HercuLux Photoelectric Park

 Phone:
 028-85887727 (801)
 028-85887990 (801)
 Fax: 028-85887730
 <a href="http://www.herculux.c">http://www.herculux.c</a>

 Sales Dept:
 Shenzhen Nanshan District Nanshan Cloud Valley Innovation Industrial Park Comprehensive Service Building, 501 

 TEL:
 0755-2937 1541
 FAX: 0755-2907 5140

\*Approval In duplicate, for both supplier and customer.

# Disclaimer



Please use this product within the permitted range and environment according to the structure and material of the product. If the usage exceeds the recommended value, please test and verify by yourself. If the product is damaged due to out-of-range use, our company will not be responsible for the warranty.

## Product material:

Customized products: The specifications and models of materials used are subject to the agreement between the two parties.

Conventional products: As a product that we continuously research and improve, under the premise of ensuring the quality and availability of the product, our company reserves the right to change the material. If the material specification and model change, without prior notice.

## product data:

The measurement data and dimensional tolerances of the 2D drawings in the product data sheet of this acknowledgement are for reference only, and the final size shall prevail in kind.

The measurement data presented in this acknowledgment is a performance test of the product based on our company's internal test conditions and quality requirements, and the reported data is a typical value of the average results of multiple measurements. Therefore, in some cases, the actual product may deviate from the data provided. We reserve the right to notify you in advance of this data.

## Product changes and improvements:

Changes and improvements of customized products are subject to the agreement between the two parties in the contract or technical documents.

As the conventional products that we continue to research and improve, our company reserves the right to make technical changes to its products, and reserves the right to make changes to data resulting from improvements withou t prior notice.

## **Operation cautions:**

1. Please wear clean gloves during product assembly to prevent product surface contamination.

2. Try to avoid touching the optical surface of the lens when taking the lens.

3. When the surface of the product is polluted, please wipe it gently with a soft cotton cloth dipped in analytically pure neutral solvent. It is forbidden to use industrial solvents (alcohol, isopropanol, acetone, ether, toluene, xylene, carbon tetrachloride, MMA monomerm, etc.) wipe.

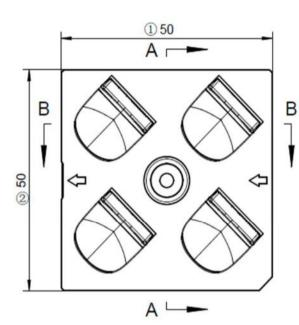


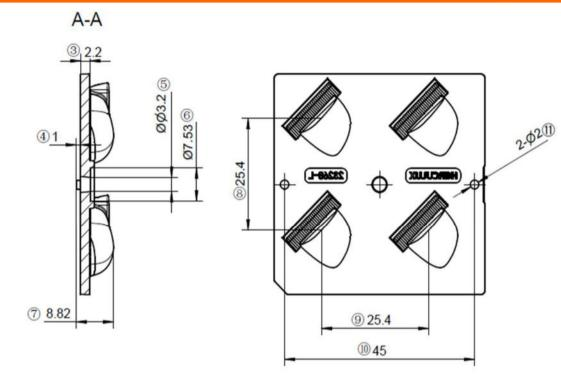
TEL: 0755-2937 1541	FAX: 0755-2907 5140	http://www.herculux.cn/	Date updated:	2023/1/12
Product	: Picture:			
Size(L*W*	<sup>•</sup> Н/Ф*Н):	L : 50mm*W:50r	mm*H:09mm	
	Material:	РММ	IA	
I	Effiency:	٨		
Temperatu	re(Topr): N	laterial extreme temperature long-term use temperat		
	FWHM:	40°X6	60°	
Matc	hed LES:	505(	0	
Recommended MAX	X power:	λ		

第3页

#### 2D drawing







B-B



#### Technical remark:

MT5

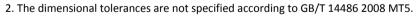
Tolerance

table

Basic size

lerance val

1. The 3D map is not indicated for rounded corners and draft angle.



3, The surface has no flash, shrinkage, bubbles and other defects.

<3

±0.1

\*4. When the lamp adopts rubber ring for waterproofing: the roughness of the contact surface between the radiator and the rubber ring is required: Ra<3.2 $\mu$ m

3~10

±0.15

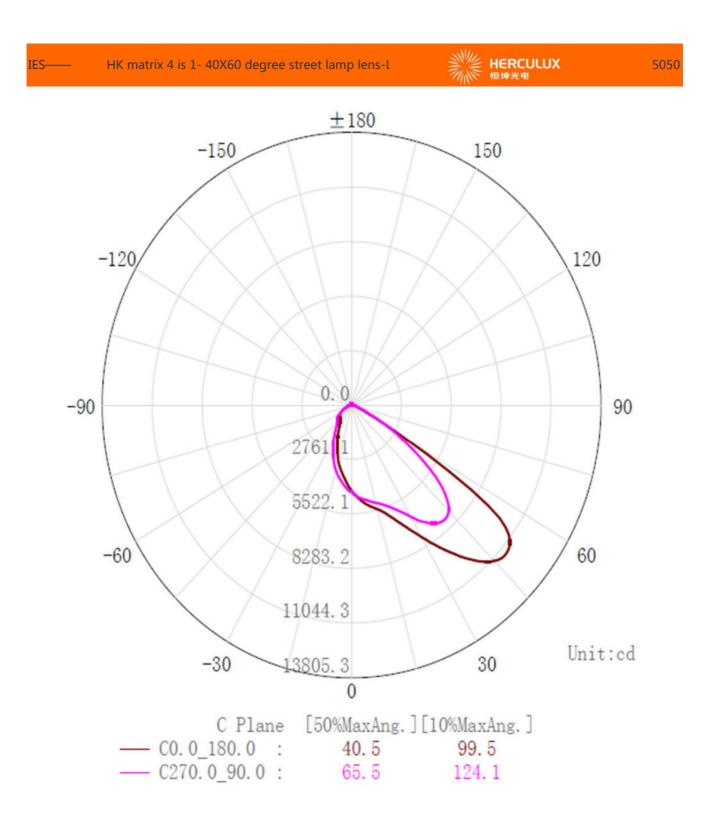
10~24

±0.2

24~65

±0.35

	Optica	l design						HK-JZ	-50@0	9-40X60-505	0-00-1g-4-L
.008 MT5.	Structur	e desigr					ix 4 is 1- 40X60 reet lamp lens-L			1.02.23268	
f the contact	Rev	/iew					mber o	f drawi	qty	weight	
	Valid	Validation			Material: PMMA		СДНК				
65~140 140	~250	250~4	450	>4	150			-			
±0.50 ±	0.80	±1.2	2	±2	.0						



#### Sample parameter test report HK matrix 4 is 1-40X60 degree street lamp lens-L

## HERCULUX 恒坤光电

			Standard size	Upper Size limit	Lower size limit	Test result1	Test result2	Test result3	Test result4	Judgme nt	Remarks
	Width o	of length	50		$\overline{\ }$	50.04	49.99	50.13	50.15		Test
1.Size		eter of Ig column	2	$\searrow$	$\searrow$	1.99	2.01	2	2	$\searrow$	environment In 20 °C -25 ° environmen
		ing of Ig column	45		$\overline{\ }$	44. 93	44.94	44.92	44.93	$\nearrow$	to achieve thermal equilibrium
	The thickn	less of the	2.2	$\searrow$	$\overline{\ }$	2.29	2.28	2.25	2.27	$\searrow$	after the tes
				G	Gate shear	can not affect	the appearan	ce of the lamp	)		
					See attach	ment "Appear	ance Inspectio	on Standards"			
2.Appeara	ance		tachment earance	E		No burr	No burr	No burr	No bu	rr	ОК
Quality			ection idards"			No stains	No stains	No stains	No stai	ins	ÜK
3 Matorial				PMMA	\		Color	Т	ransparent		ОК
3.Material	I				5050						
3.Material	Tes The paramet	ters in the	rated powe	asic inform	ation table	if it is require	i) of the COB r d to be out of	ecommended range. Accord	ing to the hea	t dissipati	on capability
3.Material 4.Optical index	Tes The paramet the la	size and ters in the	rated powe e product b the actual o	asic inform	ation table of the use e	if it is require nvironment, th	i) of the COB r	ecommended range. Accord	ing to the hea	t dissipati	on capability
4.Optical	Tes The paramet the la	size and ters in the imp and FWHM angle	rated powe e product b the actual o See	asic inform conditions o	ation table of the use e	if it is require	i) of the COB r d to be out of	ecommended range. Accord	ing to the hea	t dissipati	on capability
4.Optical	Tes The paramet the la F	size and ters in the imp and WHM angle ue (CD/L	rated powe e product b the actual o See	asic inform conditions o	ation table of the use e	if it is require nvironment, th	i) of the COB r d to be out of	ecommended range. Accord	ing to the hea	t dissipati	on capability
4.Optical	Tes The paramet the la F K-val	size and ters in the amp and WHM angle ue (CD/L fficiency	rated powe e product b the actual o See	asic inform conditions o	ation table of the use e	40. 5° X65. 5	e) of the COB r d to be out of he lens should	ecommended range. Accord be fully tested	ing to the hea	t dissipati	on capability
4.Optical index	Tes The paramet the la F K-val	size and ters in thump and FWHM angle ue (CD/L fficiency Facula	rated powe e product b the actual o See I	asic inform conditions o	ation table of the use e	40. 5° X65. 5	i) of the COB r d to be out of	ecommended range. Accord be fully tested	ing to the hea	t dissipati	on capability

 Please wear clean gloves during the lens assembly process to prevent the lens surface from being contaminated.
 Try to avoid touching the total reflection surface when taking the lens.
 The lens surface is contaminated. Only use a soft cotton cloth dipped in analytically pure neutral solvent to wipe gently. Do not wipe with industrial solvents (alcohol, isopropanol, acetone, ether, toluene, xylene, carbon tetrachloride, MMA Body, etc.).

4. The working temperature of the lens should be within the temperature resistance limit of the lens material. Exceeding the temperature resistance limit will cause the lens to crack or melt and affect the service life of the lens. It is recommended that the upper surface temperature of the LED colloid should be less than 120 degrees.

Packaging Information

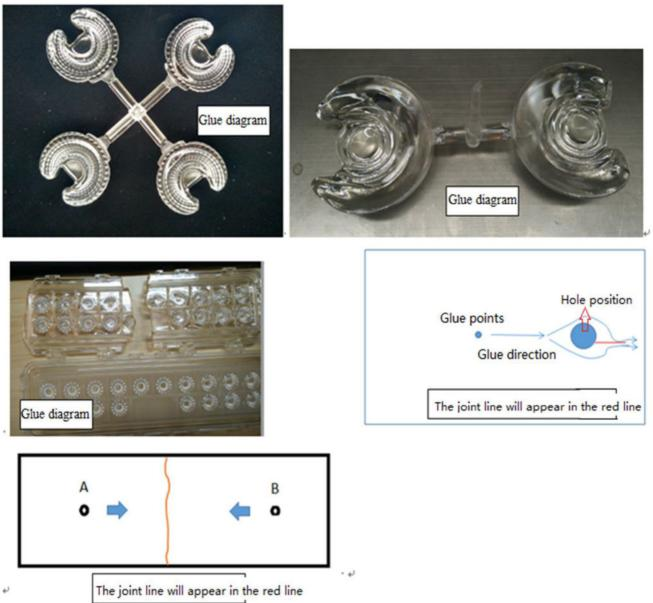


PN		HK-JZ-50@09-40X60-5050-	-00-1g-4-L	Product Name	atrix 4 is 1- 40X60 de	gree str	eet lamp l			
Product	material	PMMA								
Package diagram		Single Vac	cuum packa	ge Bo	ox package	2	>			
Product	packing	12	A/ Box	4	pcs/Layer					
		14	Layer/Box	672	A/ Carton					
	NO.	Part No	Part name	Size	Dosage	Unit	Remarks			
	1	2.07.0049	Blister box	23cm*21cm	56	BAG				
Dookogin	2	2.08.0001	PE film	25cm*27cm	56	PCS				
Packagin g Materials	3	2.06.0005	Reel label paper	62mm*42mm	56	PCS				
Materials	4	2.06.0005	Box label paper	62mm*70mm	1	PCS				
	5	2.06.0003	big plate	46cm*42cm	15	PCS				
	6	2.06.0011	big flat carton	48cm*44cm*37c	cm 1	PCS				
Remarks		The loose packing is not subjec	t to this specif	ication. Customer'	s requirements shall p	orevail				

#### Special notice

When gule pass through holes, columns and other structures, or part of the thin structure, will form a weld line. The product which uses multi-point injection welding line will appear because of the combination of sol, as shown below:

Syntneti



Please note :

The appearance of lines in the structure of the product as well as at the screw hole is a normal phenomenon, will not affect the actual use of the product, and can not be avoided at this stage.





#### Appearance inspection standards

#### 1 Operating procedures

1.1.1Sampling standards, sampling plan and AQL

Test level : GB/T2828.1-2012The first part is according to the acceptance quality limit (AQL) retrieval batch inspection sampling plan, general inspection level II level, CR class defect coefficient 0, MA defect rejection level AQL = 0.65, MI class defect rejection level AQL = 1.0; defect level please see 5.4.

2 Code table

Code	Code description	Unit	Code	Code description	Unit
N	Amount/pcs	pcs	D	Diameter	mm
L	Length	mm	Н	Depth	mm
W	Width	mm	DS	Distance	mm
S	Proportion	mm²	SS	Offset	mm

3 Test conditions

3.1 Sight distance and working hours: Sight distance should be 30-35cm, each side of the inspection time does not exceed 12s, the visual angle of 45-135 degrees;

3.2 Light: 2x40w cool white fluorescent lamp, the light source is 500-550mm away from the lens surface; in order to make the appearance defect can be correctly recognized, the illumination should be 500-1000Lux, and the observation time is 10 seconds. 3.3 Visual inspection staff should be 1.0 (including corrected visual acuity) above, no color blindness, color weakness.

#### 4 Appearance inspection standards

Test items		Inspection equipment	Defec	t level	
restitems	Judging standard	Testing method	MI	MA	CR
	When start the machine and process, all products have to check the appearance of the sample, the appearance of the sample is divided into qualified samples and limited samples.				
Check the sample	1: Qualified sample refers to the appearance and structure standard of the product which recognized by the client, the sample size should be confirmed before mass production; , visual				v
	2: The limited sample refers to the limit of a particular exceptionally developed sample. Limit the sample only for its specific point of exception to confirm; The priority is higher than the other criteria in this table. When there is a limited sample, the limit sample shall prevail.				
Raw edge	Not allowed to affect the size and assembly	Visual, point card		V	
Scratch	1: Non-optical surface and non-exposed surface scratches should be visually insignificant and the length is less than 1/10 of the maximum surface size.	Visual, point card, calipers		V	
Fingerprint	Fingerprints are not allowed on all products	Visual		V	

Foreign objects, black spots, white spots	The product may not be attached to foreign objects, including oil, fiber, dregs of water				V
	gap and so on Insufficient filling shall not affect the	Visual,			
Deformation	appearance of the assembly and the exposed surfaces.	feeler			V
Poor ejection	Products may not appear bad ejection, including no convex top, thimble printed on the assembly surface shall not be higher than the product surface, non-assembled surface thimble height should not exceed the product size tolerances; thimble printing should be less than the product surface and no more than 0.3; thimble surface treatment should be consistent with the product side.	Visual, point card		v	
	Ejection strain: the optical surface and the appearance of the exposed surface after assembly are not allowed to have a strain, and the structural surface does not allow visual obvious strain.				
Insufficient filling	Insufficient filling shall not affect the appearance of the assembly and the exposed surfaces, The signature sample shall prevail.	Visual, point card		V	
Shrink	When the entire surface of the product shrinks, the optical properties and dimensions must meet the requirements, and the visual will not significantly affect the appearance.Part shrink reference point defects	Visual, point card		v	
Flow marks、Welding line	<ol> <li>Product does not allow the presence of flow marks and welding lines unless the structure can not be avoided;</li> <li>The remaining flow marks shall not appear in the optical surface, a single L ≤ 10mm, no</li> </ol>	Visual		v	
	more than two				
Bubble	No bubbles are allowed	Visual		V	
Foreign objects, black spots, white spots	Not obvious or D ≤ 0.3mm black spots and foreign bodies in the area of 100x100mm not more than 1; Exceeded foreign matter black spots is judged bad.	Visual, point card	~		
Damaged	No damage is allowed	Visual			V
Cold glue	Optical surface may not have cold glue, non- optical surface cold glue should meet the visual is not obvious.	Visual	$\checkmark$		
	1: Do not affect the product size, shall not penetrate the optical surface, the cut should be smooth;				
Bad incision	2: Laser cutting products, the optical surface burns shall not occur after the processing is completed. Beading must not affect product installation	Visual			V
	3: Three molds and hot runner gate shall not appear residue.				
Scrub	Scrub surface should be uniform, off the scrub phenomenon should not be obvious , A single off scrub imprint requires $D \le 1$ mm and no more than 1 area within a 50x50 mm area	Visual		V	