

Approval number :

Effective date of approval :

Customer :

Product : HK 4 in 1 Road lam Lens (TYPEIII)

Material Code : 1.02.6862

PN: HK-50@09-150X60-5050-#0-1g-4

Manufacturer : Chengdu HercuLux Photoelectric Technology Co.,Ltd



	Supplier confirmation			Client confirmation			
Proposed		DATE		Qualified□			
Project manager		DATE		Unqualified□		DATE	
Audit		DATE		Audit		DATE	
Approved		DATE		Approved		DATE	
Stamp		DATE		Stamp		DATE	

( Confirmation of acceptance by both parties must be signed and sealed )

Factory: Chengdu Shuangliu District, Iot industrial park 2 road HercuLux Photoelectric ParkPhone : 028-85887727 ( 801 )028-85887990 ( 801 )Fax : 028-85887730www.hkoptics.comSales Dept: Shenzhen Nanshan District Nanshan Cloud Valley Innovation Industrial Park Comprehensive Service Building,TEL: 0755-2937 1541FAX: 0755-2907 5140

\*Approval In duplicate, for both supplier and customer.



FAX: 0755-2907 5140

TEL: 0755-2937 1541

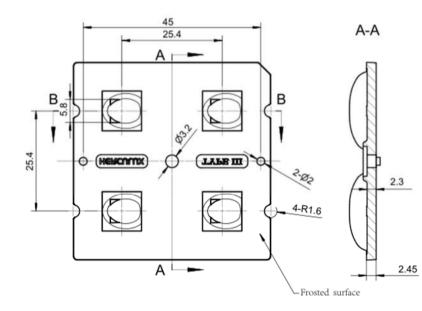
Product Picture:Image: Constant of the second o

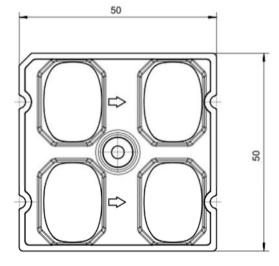
www.hkoptics.com

Date updated: 2018/3/9

## Product 2D drawings







B-B



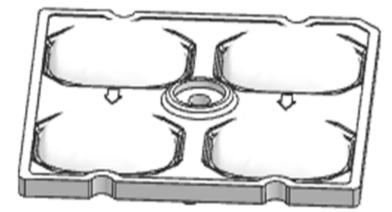
Technical Requirement:

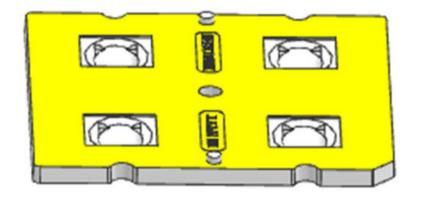
- 1. The surface don't have any defects of flash, shrink and bubble.
- 2. The uncharted fillet and pattern draft subject to the 3D drawing.
- 3. The uncharted dimensional tolerance subject to the 3D drawing.

Dptical Design	n		HK-50@09-150X	60-5050-#0-1g-4	1.02.6862
ructure Desig	gn	HK 4 in 1 Road lam Lens (TYPEⅢ)	Pages	Qty	Weight
Assess			2		
Authorized		Material:PC		CDHK	

Image illustration

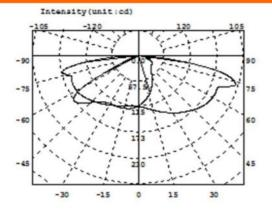


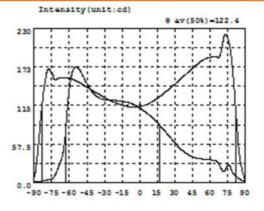




#### IES—— LUXEON 5050







#### Intensity data: (deg , cd) CO-180

λ	I	λ	I	λ	1	λ	I	λ	1	λ	I
-90.0	1.885	-58.5	156.5	-27.0	123.0	4.5	105.8	36.0	48.92	67.5	28.68
-88.5	2.012	-57.0	166.4	-25.5	122.9	6.0	103.7	37.5	46.76	69.0	22.89
-87.0	2.154	-55.5	170.9	-24.0	122.8	7.5	101.7	39.0	44.78	70.5	18.56
-85.5	2.384	-54.0	172.4	-22.5	122.7	9.0	99.77	40.5	43.01	72.0	17.66
-84.0	2.678	-52.5	170.9	-21.0	122.5	10.5	97.45	42.0	41.47	73.5	21.11
-82.5	3.075	-51.0	167.5	-19.5	122.3	12.0	95.04	43.5	40.02	75.0	25.53
-81.0	3.551	-49.5	162.9	-18.0	122.1	13.5	92.64	45.0	38.92	76.5	26.44
-79.5	4.135	-48.0	157.9	-16.5	121.9	15.0	89.88	46.5	37.90	78.0	20.52
-78.0	4.515	-46.5	152.7	-15.0	121.4	16.5	87.06	48.0	37.08	79.5	14.43
-76.5	4.955	-45.0	147.7	-13.5	121.0	18.0	84.04	49.5	36.56	81.0	12.28
-75.0	5.754	-43.5	143.0	-12.0	120.5	19.5	80.97	51.0	36.13	82.5	9.941
-73.5	7.933	-42.0	138.9	-10.5	119.8	21.0	78.09	52.5	35.74	84.0	7.526
-72.0	11.94	-40.5	135.4	-9.0	119.2	22.5	75.08	54.0	35.56	85.5	5.538
-70.5	17.33	-39.0	132.2	-7.5	118.4	24.0	71.95	55.5	35.27	87.0	4.057
- 69.0	23.99	-37.5	129.4	-6.0	117.5	25.5	68.83	57.0	35.01	88.5	3.192
-67.5	30.85	-36.0	127.6	-4.5	116.4	27.0	65.79	58.5	34.67	90.0	2.687
-66.0	39.15	-34.5	126.2	-3.0	115.0	28.5	62.64	60.0	34.34		
-64.5	53.44	-33.0	125.1	-1.5	113.4	30.0	59.52	61.5	33.95		
-63.0	77.95	-31.5	124.3	0.0	111.7	31.5	56.63	63.0	33.50		
-61.5	112.2	-30.0	123.7	1.5	109.7	33.0	53.81	64.5	33.10		
- 60 . 0	139.1	-28.5	123.3	3.0	107.7	34.5	51.20	66.0	32.22		

#### Electricity Parameter:

Current I	::	0.1000A	Power:	3.650W
Voltage V	7:	36.50V	PF:	0.310

#### Optical Parameter (Distance=2.559m) :

 Equivalent Luminous flux: # eff= 638.11m
 Efficiency: Eff=174.841m/W

 Diffuse angle: @(25%): 138.1deg@(50%): 122.4deg@(75%): 90.7deg@(50%): 122.4deg

 Diffuse angle: @(25%): 154.9deg@(50%): 133.3deg@(75%): 124.2deg@(50%): 133.3deg

 Imax=221.0cd (C=90.0deg,G=73.0deg)

 C0-180Plane Imax= 172.4cd(G=-54.0deg)

CO-180Plane IO= 111.7cd

### 第6页

#### HK 4 in 1 Road lam Lens (TYPEIII) Sample size test report

			Standard size	Upper Size limit	Lower size limit	Test result1	Test result2	Test result3	Judgm	nent
	OW		50	50.15	49.85	49.9	49.9	49.89	OK	<
4.01	S of loca	iting	45	45.1	44.85	44.91	44.9	44.92	OK	<
1.Size	D of locating		2	2.05	1.95	1.99	2	1.99	OK	<
			2.3	2.4	2.25	2.3	2.34	2.3	OK	<
				Gate shear can	not affect the app	earance of the	lamp			
				See attachmen	it "Appearance Ins	pection Standa	ards"			
2.Appearance Quality			e attachment	F	No burr	No burr	No burr	No burr		
			Inspection Standards"	E	No stains	No stains	No stains	No stains		OK
3.Materia	al			PC		Color	Transparent			OK
	Testing I	LED			LUXEC	ON 5050				
	FWHM				See light distrib	oution curve				
4.Optica	Angle					79.5°X165.2°	77.9°X166.	3° 77.4°X16	6.7°	ΟK
	Effiency			91.69%	93.32% 93.99		%	OK		
	Facula	See t	he signature sa	mple	、					
	ehensive ment					Qualified				
Caliper 2 Height G Microsco Thick Ga Gauge E 2、Test c °C -25 °C achieve t after the temperat	Number: V 2D-Quadra auge M-To ope P-Neeo auge R-Ra	tic H- col die T- dius ent: In ent to uilibriu vient	20 Jum	th 1	ct size changes v	with tempera		Size: 50mm Size: 100m Size: 150m Size: 200m Size: 250m Size: 300m	n n n	

 Wear clean gloves during lens assembly to prevent contamination of the lens surface.
 Take the lens try to avoid touching the total reflection surface.
 When the lens surface contamination, you can only gently wipe with soft cotton sticky neat neutral solvent, not allowed to wipe with industrial solvents.

#### HERCULUX 恒坤光电


Packaging Information



PI	N	HK-50@09-150X60-50	050-#0-1g-4	Product Name	HK 4 in 1 Road lam	Lens (	TYPEIII)	
Product	material	PC		Customer				
Package	age diagram			<del>TTT</del>				
		24	A/ Box	4	Box/Floor			
Product	packing	15	Floor/Carton	1440	A/ Carton			
	NO.	Part No	Part name	Size	Dosage	Unit	Remarks	
	1	2.07.0049	Blister box	23cm*21cm	60	BAG		
	2	2.08.0001	PE film	30cm*30cm	60	PCS		
Packagin	3	2.06.0005	Reel label paper	6.2cm*8cm	60	PCS		
g Materials	4	2.06.0005	Box label paper	6.2cm*9.2cm	1	PCS		
	5	2.06.0003	big plate	46.8cm*42.8cm	n 16	PCS		
	6	2.06.0001	big carton	46.8cm*42.8cm*3 m	<sup>36c</sup> 1	PCS		
Remarks	Scattered packaging is not subject to this specification							

#### Special notice

When gule pass through holes, columns and other structures, or part of the thin structure, will form a weld line. The product which uses multi-point injection welding line will appear because of the combination of sol, as shown below:



Please note :

The appearance of lines in the structure of the product as well as at the screw hole is a normal phenomenon, will not affect the actual use of the product, and can not be avoided at this stage.



#### Appearance inspection standards

#### 1 Operating procedures

1.1.1Sampling standards, sampling plan and AQL

Test level : GB/T2828.1-2012The first part is according to the acceptance quality limit (AQL) retrieval batch inspection sampling plan, general inspection level  $\Pi$  level, CR class defect coefficient 0, MA defect rejection level AQL = 0.65, MI class defect rejection level AQL = 1.0; defect level please see 5.4.

2 Code table

Code	Code description	Unit	Code	Code description	Unit
N	Amount/pcs	pcs	D	Diameter	mm
L	Length	mm	Н	Depth	mm
W	Width	mm	DS	Distance	mm
S	Proportion	mm²	SS	Offset	mm

#### 3 Test conditions

3.1 Sight distance and working hours: Sight distance should be 30-35cm, each side of the inspection time does not exceed 12s, the visual angle of 45-135 degrees;

3.2 Light: 2x40w cool white fluorescent lamp, chip should be from the lens surface 500-550mm, in order to make the bad appearance can be correctly found, the illumination should not be less than 500Lux ;

3.3 Visual inspection staff should be 1.0 (including corrected visual acuity) above, no color blindness, color weakness.

#### 4 Appearance inspection standards

Test items	ludeing stondard	Inspection equipment	Defect level		
restitents	Judging standard	Testing method	МІ	MA	CR
	When start the machine and process, all products have to check the appearance of the sample, the appearance of the sample is divided into qualified samples and limited samples.				
Check the sample	1: Qualified sample refers to the appearance and structure standard of the product which recognized by the client, the sample size should be confirmed before mass production;	Sample comparison , visual			v

	2: The limited sample refers to the limit of a particular exceptionally developed sample. Limit the sample only for its specific point of exception to confirm; The priority is higher than the other criteria in this table. When there is a limited sample, the limit sample shall prevail.			
Raw edge	Not allowed to affect the size and assembly	Visual, point card	V	
Scratch	1: Non-optical surface and non-exposed surface scratches should be visually insignificant and the length is less than 1/10 of the maximum surface size.	Visual, point card, calipers	V	
Fingerprint	Fingerprints are not allowed on all products	Visual	V	
Foreign things, impurities	The product may not be attached to foreign objects, including oil, fiber, dregs of water gap and so on			V
Deformation	Insufficient filling shall not affect the appearance of the assembly and the exposed surfaces.	Visual, feeler		√
Poor ejection	Products may not appear bad ejection, including no convex top, thimble printed on the assembly surface shall not be higher than the product surface, non-assembled surface thimble height should not exceed the product size tolerances; thimble printing should be less than the product surface and no more than 0.3; thimble surface treatment should be consistent with the product side. Ejection strain: the optical surface and the appearance of the exposed surface after assembly are not allowed to have a strain, and the structural surface does not allow visual obvious strain.	Visual, point card	V	
Insufficient filling	Insufficient filling shall not affect the appearance of the assembly and the exposed surfaces, The signature sample shall prevail.	Visual, point card	√	
Shrink	When the entire surface of the product shrinks, the optical properties and dimensions must meet the requirements, and the visual will not significantly affect the appearance.Part shrink reference point defects	Visual, point card	V	
Flow marks、Welding line	<ol> <li>Product does not allow the presence of flow marks and welding lines unless the structure can not be avoided;</li> <li>The remaining flow marks shall not appear in the optical surface, a single L ≤ 10mm, no more than two</li> </ol>	Visual	V	

Bubble	No bubbles are allowed	Visual		√	
Foreign matter、Dark spots	Not obvious or D ≤ 0.3mm black spots and foreign bodies in the area of 100x100mm not more than 1; Exceeded foreign matter black spots is judged bad.	Visual, point card	$\checkmark$		
Damaged	No damage is allowed	Visual			$\checkmark$
Cold glue	Optical surface may not have cold glue, non- optical surface cold glue should meet the visual is not obvious.	Visual	$\checkmark$		
	1: Do not affect the product size, shall not penetrate the optical surface, the cut should be smooth;				
Bad incision	2: Laser cutting products, the optical surface burns shall not occur after the processing is completed. Beading must not affect product installation	Visual			V
	3: Three molds and hot runner gate shall not appear residue.				
Scrub	Scrub surface should be uniform, off the scrub phenomenon should not be obvious , A single off scrub imprint requires $D \le 1$ mm and no more than 1 area within a 50x50 mm area	Visual		V	



Approval number :


Customer :

Product : HK-4in1 Lens (TYPEIII)

Material Code : 1.02.6862

PN: HK-50@09-150X60-5050-#0-1g-4

Manufacturer : Chengdu HercuLux Photoelectric Technology Co.,Ltd



	Supplier confirmation			Client confirmation			
Proposed		DATE		Qualified□			
Project manager		DATE		Unqualified□		DATE	
Audit		DATE		Audit		DATE	
Approved		DATE		Approved		DATE	
Stamp		DATE		Stamp		DATE	

( Confirmation of acceptance by both parties must be signed and sealed )

Factory: Chengdu Shuangliu District, Iot industrial park 2 road HercuLux Photoelectric ParkPhone : 028-85887727 ( 801 )028-85887990 ( 801 )Fax : 028-85887730www.hkoptics.comSales Dept: Shenzhen NanshanDistrict Nanshan Cloud Valley Innovation Industrial Park Comprehensive Service Building,TEL: 0755-2937 1541FAX: 0755-2907 5140

\*Approval In duplicate, for both supplier and customer.



FAX: 0755-2907 5140

TEL: 0755-2937 1541

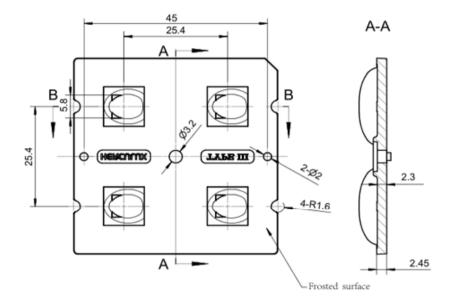
Product PictureImage: Constant of the state o

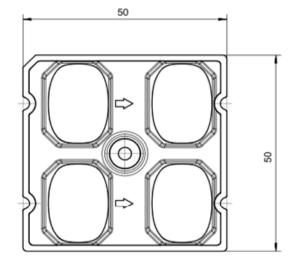
www.hkoptics.com

Date updated: 2018/12/6

#### Product 2D drawings







B-B



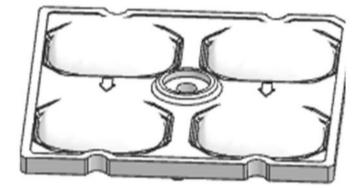
Technical	Requirement:

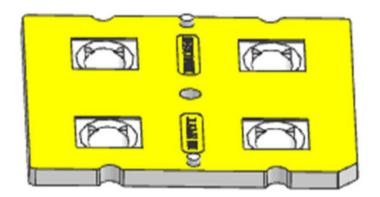
- 1. The surface don't have any defects of flash, shrink and bubble.
- 2. The uncharted fillet and pattern draft subject to the 3D drawing.
- 3. The uncharted dimensional tolerance subject to the 3D drawing.

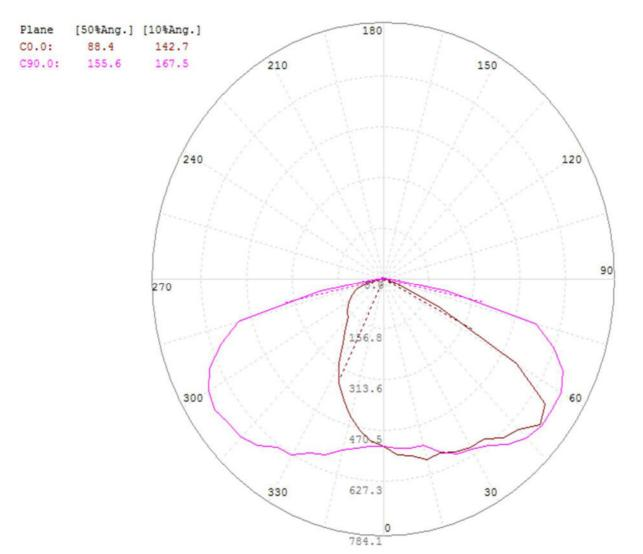
Optical Design		HK-4in1 Lens (TYPEIII)		HK-50@09-15	50X60-5050-#0-1g-4	1.02.6862
Structure Design				Pages	Qty	Weight
Assess				2		
Authorized		Material:	PMMA		CDHK	

Image illustration









#### Sample size test report HK-4in1 Lens (TYPEIII)

# HERCULUX <sup>恒坤光电</sup>

			Standard size	Upper Size limit	Lower size limit	Test result1	Test result2	Test result3	Test result4	Jud gme nt	Remarks
	OW		50			49.9	49.9	49.89	49.9	$\backslash$	Test environment:
1.Size	S of locating		45			44.91	44.9	44.92	44.9	$\backslash$	In 20 °C -25 °C environment
1.0120	D of locating		2			1.99	2	1.99	2	$\backslash$	to achieve thermal
	ТН		2.3			2.3	2.34	2.3	2.34	$\square$	equilibrium after the test.
				Gate she	ar can not	affect the	appearance	of the lamp	)		
				See atta	chment "A	opearance	Inspection	Standards"			
2 Appearance atta		See achment pearance	chment		No burr		No burr	No bu	rr	ок	
Quality	Ins		spection andards"	L	N	No stains		No stains No stains		No stains	
3.Materia	al			PMMA			Color	Tra	Transparent OF		
	Testing	LED		LUXEON 5050							
	FWHI	M		See light distribution curve							
4.Optica I index	angle	angle						/			
	Efficie	ency					$\square$	/	$\backslash$		
	Facula	See t	he signatu	re sample		•					
	hensive ment					•	Q	ualified			
					PMMA	product	size change	es with ter	nperatur	e	
Remarks: 1、Tool Number: V-Vernier Caliper 2D-Quadratic H-							table		← Size: !	50mm	
Height Gauge M-Tool Microscope P-Needle T- Thick Gauge R-Radius Gauge E-Visual. 2、Ambient temperature on the size of the product refer to the table on the right				0.6 0.4 0.2			* -	100mn Size: 150mn Size:			
		e on efer		0	10	20 30	40 (℃)	200mn	n		
Precautions:											

Wear clean gloves during lens assembly to prevent contamination of the lens surface.
 Take the lens try to avoid touching the total reflection surface.
 When the lens surface contamination, you can only gently wipe with soft cotton sticky neat neutral solvent, not allowed to wipe with industrial solvents.

Packaging Information

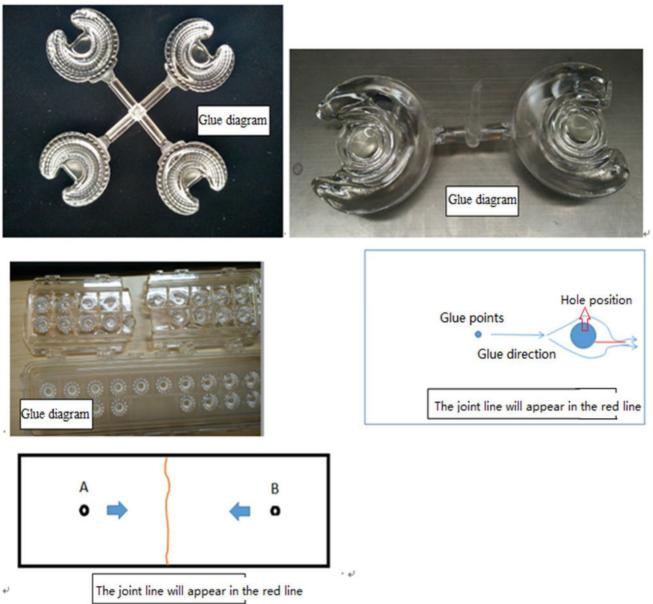


P	PN HK-50@09-150X60-5050-#0-1g-4			Product Name	HK-4in1 Lens	(TYPE]	II)
Product	roduct material PMMA			Customer			
Package	diagram	Single Vacuu	m package	Box pac	kage	>	
Product	packing	24	A/ Box	4	Box/Layer		
		15	Layer/Box	1440	A/ Carton		
	NO.	Part No	Part name	Size	Dosage	Unit	Remarks
	1	2.07.0049	Blister box	23cm*21cm	60	BAG	
Deelveein	2	2.08.0001	PE film	30cm*30cm	60	PCS	
Packagin g Materials	3	2.06.0005	Reel label paper	6.2cm*8cm	60	PCS	
Materials	4	2.06.0005	Box label paper	6.2cm*9.2cm	1	PCS	
	5	2.06.0003	big plate	46.8cm*42.8cm	16	PCS	
	6	2.06.0001	big carton	46.8cm*42.8cm*36c m	1	PCS	
Remarks		packing is not subject to this spe 4 bags for each layer and 5 bags			shall prevail (The	re are th	iree

#### Special notice

When gule pass through holes, columns and other structures, or part of the thin structure, will form a weld line. The product which uses multi-point injection welding line will appear because of the combination of sol, as shown below:

Syntneti



Please note :

The appearance of lines in the structure of the product as well as at the screw hole is a normal phenomenon, will not affect the actual use of the product, and can not be avoided at this stage.



#### Appearance inspection standards

#### 1 Operating procedures

1.1.1Sampling standards, sampling plan and AQL

Test level : GB/T2828.1-2012The first part is according to the acceptance quality limit (AQL) retrieval batch inspection sampling plan, general inspection level  $\Pi$  level, CR class defect coefficient 0, MA defect rejection level AQL = 0.65, MI class defect rejection level AQL = 1.0; defect level please see 5.4.

2 Code table

Code	Code description	Unit	Code	Code description	Unit
N	Amount/pcs	pcs	D	Diameter	mm
L	Length	mm	Н	Depth	mm
W	Width	mm	DS	Distance	mm
S	Proportion	mm²	SS	Offset	mm

#### 3 Test conditions

3.1 Sight distance and working hours: Sight distance should be 30-35cm, each side of the inspection time does not exceed 12s, the visual angle of 45-135 degrees;

3.2 Light: 2x40w cool white fluorescent lamp, the light source is 500-550mm away from the lens surface; in order to make the appearance defect can be correctly recognized, the illumination should be 500-1000Lux, and the observation time is 10 seconds.3.3 Visual inspection staff should be 1.0 (including corrected visual acuity) above, no color blindness, color weakness.

#### 4 Appearance inspection standards

Tootitomo	ludeing stondard	Inspection equipment	Defect level		
Test items	Judging standard	Testing method	МІ	MA	CR
	When start the machine and process, all products have to check the appearance of the sample, the appearance of the sample is divided into qualified samples and limited samples.				
Check the sample	1: Qualified sample refers to the appearance and structure standard of the product which recognized by the client, the sample size should be confirmed before mass production;	Sample comparison , visual			v

	2: The limited sample refers to the limit of a particular exceptionally developed sample. Limit the sample only for its specific point of exception to confirm; The priority is higher than the other criteria in this table. When there is a limited sample, the limit sample shall prevail.			
Raw edge	Not allowed to affect the size and assembly	Visual, point card	V	
Scratch	1: Non-optical surface and non-exposed surface scratches should be visually insignificant and the length is less than 1/10 of the maximum surface size.	Visual, point card, calipers	V	
Fingerprint	Fingerprints are not allowed on all products	Visual	V	
Foreign objects, black spots, white spots	The product may not be attached to foreign objects, including oil, fiber, dregs of water gap and so on			V
Deformation	Insufficient filling shall not affect the appearance of the assembly and the exposed surfaces.	Visual, feeler		V
Poor ejection	Products may not appear bad ejection, including no convex top, thimble printed on the assembly surface shall not be higher than the product surface, non-assembled surface thimble height should not exceed the product size tolerances; thimble printing should be less than the product surface and no more than 0.3; thimble surface treatment should be consistent with the product side. Ejection strain: the optical surface and the appearance of the exposed surface after assembly are not allowed to have a strain, and the structural surface does not allow visual obvious strain.	Visual, point card	~	
Insufficient filling	Insufficient filling shall not affect the appearance of the assembly and the exposed surfaces, The signature sample shall prevail.	Visual, point card	V	
Shrink	When the entire surface of the product shrinks, the optical properties and dimensions must meet the requirements, and the visual will not significantly affect the appearance.Part shrink reference point defects	Visual, point card	V	
Flow marks、Welding line	<ol> <li>Product does not allow the presence of flow marks and welding lines unless the structure can not be avoided;</li> <li>The remaining flow marks shall not appear in the optical surface, a single L ≤ 10mm, no more than two</li> </ol>	Visual	v	

Bubble	No bubbles are allowed	Visual		$\checkmark$	
Foreign objects, black spots, white spots	Not obvious or D ≤ 0.3mm black spots and foreign bodies in the area of 100x100mm not more than 1; Exceeded foreign matter black spots is judged bad.	Visual, point card	V		
Damaged	No damage is allowed	Visual			$\checkmark$
Cold glue	Optical surface may not have cold glue, non- optical surface cold glue should meet the visual is not obvious.	Visual	$\checkmark$		
Bad incision	1: Do not affect the product size, shall not penetrate the optical surface, the cut should be smooth;				
	2: Laser cutting products, the optical surface burns shall not occur after the processing is completed. Beading must not affect product installation	Visual			V
	3: Three molds and hot runner gate shall not appear residue.				
Scrub	Scrub surface should be uniform, off the scrub phenomenon should not be obvious , A single off scrub imprint requires $D \le 1$ mm and no more than 1 area within a 50x50 mm area	Visual		V	