

Chengdu HercuLux Photoelectric Technology Co.,Ltd **Product Approval**

Approval number:

Customer:

Manufacturer: Chengdu HercuLux Photoelectric Technology Co.,Ltd

PN	Code	Product
HK-47@15-15_45-D9-00-1g-1	1. 01. 13018	HK D55 zoom mode group lens
HK-55@34-0753-S-H	1. 07. 13019Н	HK D55 zoom module set fixing bracket
HK-55@08-0754-S-H	1. 07. 13020Н	HK D55 zoom module sliding bracket



	Supplier	confirmatio	n		Client con	firmation	
Proposed		DATE		Qualified□			
Project manager		DATE		Unqualified□		DATE	
Audit		DATE		Audit		DATE	
Approved		DATE		Approved		DATE	
Stamp		DATE		Stamp		DATE	

(Confirmation of acceptance by both parties must be signed and sealed)

 $Factory: Chengdu\ Shuangliu\ District,\ Iot\ industrial\ park\ 2\ road\ HercuLux\ Photoelectric\ Park$

Phone: 028-85887727 (801) 028-85887990 (801) Fax: 028-85887730 http://www.herculux.com/

Sales Dept: Shenzhen Nanshan District Nanshan Cloud Valley Innovation Industrial Park Comprehensive Service Building, 501-505

TEL: 0755-2937 1541 FAX: 0755-2907 5140

*Approval In duplicate, for both supplier and customer.

Disclaimer



Please use this product within the permitted range and environment according to the structure and material of the product. If the usage exceeds the recommended value, please test and verify by yourself. If the product is damaged due to out-of-range use, our company will not be responsible for the warranty.

Product material:

Customized products: The specifications and models of materials used are subject to the agreement between the two parties.

Conventional products: As a product that we continuously research and improve, under the premise of ensuring the quality and availability of the product, our company reserves the right to change the material. If the material specification and model change, without prior notice.

product data:

The measurement data and dimensional tolerances of the 2D drawings in the product data sheet of this acknowledgement are for reference only, and the final size shall prevail in kind.

The measurement data presented in this acknowledgment is a performance test of the product based on our company's internal test conditions and quality requirements, and the reported data is a typical value of the average results of multiple measurements. Therefore, in some cases, the actual product may deviate from the data provided. We reserve the right to notify you in advance of this data.

Product changes and improvements:

Changes and improvements of customized products are subject to the agreement between the two parties in the contract or technical documents.

As the conventional products that we continue to research and improve, our company reserves the right to make technical changes to its products, and reserves the right to make changes to data resulting from improvements without prior notice.

Operation cautions:

- 1. Please wear clean gloves during product assembly to prevent product surface contamination.
- 2. Try to avoid touching the optical surface of the lens when taking the lens.
- 3. When the surface of the product is polluted, please wipe it gently with a soft cotton cloth dipped in analytically pure neutral solvent. It is forbidden to use industrial solvents (alcohol, isopropanol, acetone, ether, toluene, xylene, carbon tetrachloride, MMA monomerm, etc.) wipe.
- 4.The lens made of PC should not be exposed to direct sunlight in the storage and use environment. If the lens turns yellow or cracks due to long-term sunlight exposure, our company will not be responsible for the warranty.

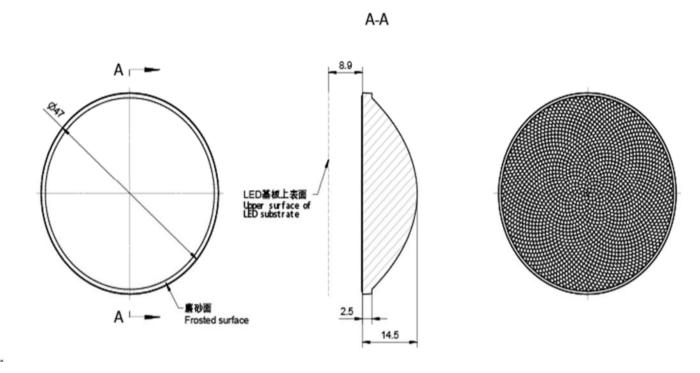


Basic product information

TEL: 0755-2937 1541 FAX: 0755-2907 5140 http://www.herculux.com/ Date updated: 2023/4/27

Product Picture:	OF GO OF COMMENTS OF THE PARTY
Size(L*W*H/Φ*H):	Ф:47mm; H:14.5mm
Material:	PC
Effiency:	\
Temperature(Topr):	Material extreme temperature resistance : -40°C to +120°C long-term use temperature : -40°C to +100°C
FWHM:	15°_45°
Matched LES:	D9
Recommended MAX power:	Not more than 25W





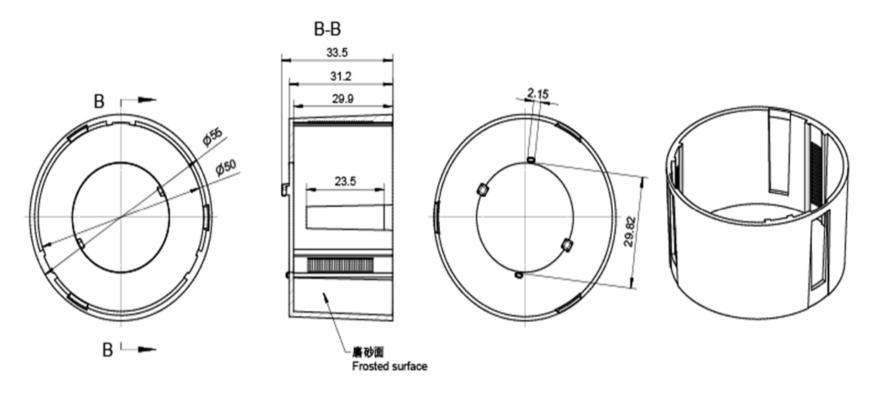
Technical remark:

- 1. The 3D map is not indicated for rounded corners and draft angle.
- 2. The dimensional tolerances are not specified according to GB/T 14486 2008 MT5.
- 3, The surface has no flash, shrinkage, bubbles and other defects.
- *4. When the lamp adopts rubber ring for waterproofing: the roughness of the contact surface between the radiator and the rubber ring is required: $Ra<3.2\mu m$

Optio	al design					15-15_45-D9-	00-1g-1				
truct	ure desig				HK D55 zoom mode group lens 1.01.13018						
R	eview						umber of drawin	qty	weight		
Val	idation				Material:	PC	CDHK				
~250	250~	~450	>4	450							

							Vai	uation			Material:	PC	CDHK
MT5 Tolerance	Basic size	<3	3∼10	10~24	24~65	65~140	140~250	250~450	>4	50			
	olerance valu	±0.1	±0.15	±0.2	±0.35	±0.50	±0.80	±1.2	±2	.0			





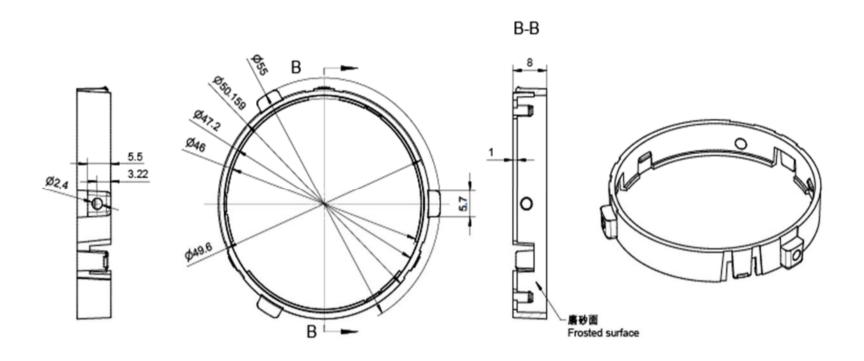
Technical remark:

- 1. The 3D map is not indicated for rounded corners and draft angle.
- 2. The dimensional tolerances are not specified according to GB/T 14486 2008 MT5.
- 3, The surface has no flash, shrinkage, bubbles and other defects.
- *4. When the lamp adopts rubber ring for waterproofing: the roughness of the contact surface between the radiator and the rubber ring is required: Ra<3.2µm

	Optical	design						Hk	(-55@34-0753-	S-H	
	tructur	e desig					m module set fixing bracket		1.07.13019H		
tor	Rev	iow						umber of drawir	qty	wei	ght
LOI	IVE	ICW									
	Valid	ation				Material:	PC Black		CDHK		
40 <i>^</i>	~250	250~	~450	>4	450						

							Vall	Jation			iviateriai:	PC DIdCK	CDHK
MT5 Tolerance	Basic size	<3	3~10	10~24	24~65	65~140	140~250	250~450	>450	0			
	olerance valu	±0.1	±0.15	±0.2	±0.35	±0.50	±0.80	±1.2	±2.0)			





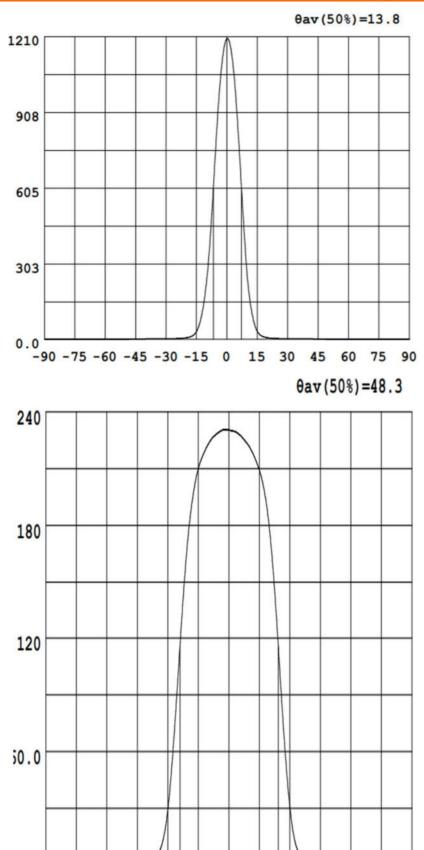
Technical remark:

- 1. The 3D map is not indicated for rounded corners and draft angle.
- 2. The dimensional tolerances are not specified according to GB/T 14486 2008 MT5.
- 3, The surface has no flash, shrinkage, bubbles and other defects.
- *4. When the lamp adopts rubber ring for waterproofing: the roughness of the contact surface between the radiator and the rubber ring is required: $Ra<3.2\mu m$

	Optical	design							HK	-55@08-0754-9	S-H	
	tructur	e desig					om module sliding bracket	ing 1.07.13020H umber of drawin qty weig				
	Rev	iew						umber of drawin qty			wei	ght
	Valid	ation				Material:	PC Black	CDHK				
)^	~250	250~	~450	>4	450							

							٧.	alluation			iviateriai:	PC Black	CDFIK
MT5 Tolerance	Basic size	<3	3~10	10~24	24~65	65~140	140~25	0 250~	~450	>450			
	olerance valu	±0.1	±0.15	±0.2	±0.35	±0.50	±0.80	±1	2	±2.0			





-90 -75 -60 -45 -30 -15 0 15 30 45 60 75 90

0.0



		Standard size	Upper Size limit	Lower size limit	Test result1	Test result2	Test result3	Test result4	Jud gme nt	Remarks
	diameter	47			46.97	46.93	46.97	46.95		Test environment: In 20 °C -25 °C
1.Size	height1	14.5			14.53	14.53	14.57	14.57	\setminus	environment to achieve thermal
	thickness	2.5			2.59	2.57	2.52	2.53	\setminus	equilibrium after the test.
			Gate	shear can	not affect t	the appeara	ance of the	lamp		
			See	attachmen	it "Appeara	nce Inspec	tion Standa	ards"		
		See								
2.Appear	ranc "A _l	tachment ppearance	E	1	No burr	No burr	No burr	No bur	r	OK
o quamiy	l Ir	nspection tandards"		N	o stains	No stains	No stains	No stair	าร	
3.Materia	al		PC	<u>.</u>		Color	Tra	nsparent		OK
	esting LE	E Q				D9				
4.Optica	should conform to the parameters in the product basic information table. if it is required to be out of range. According to the heat dissipation capability of the lamp and the actual conditions of the use environment, the lens should be fully tested and tested to prevent the lens life.									
l index	FWHM				See ligh	nt distributio	on curve			
	angle				14. 3/48. 8	13.8/48.3	14. 3/49	14. 6/49. 8		
	K-value (CD/LM)				13. 7/1. 7	14. 3/1. 7	13. 8/1. 75	13. 7/1. 72		
	fficien	С			34%/57%	34%/58%	32%/56%	32%/55%		
	acul See	the signatu	ire sample		,	1				
Comprel ve judgr					I	(Qualified			
Vernier (Quadrati Gauge M Microsco Thick Ga Gauge E 2 Amb temperati of the pro	Number: \Caliper 2D c H-Heigh 1-Tool ppe P-Nee auge R-Ra -Visual.	dle T- dius e size r to	Length changes (mm)	1	oduct size	e changes	****	* :	Size: Size: Size: Size: Size:	50mm 100mm 150mm 200mm 250mm 300mm
Precaution	000:									

Precautions:

- 1. Please wear clean gloves during the lens assembly process to prevent the lens surface from being
- 2. Try to avoid touching the total reflection surface when taking the lens.
- 3. The lens surface is contaminated. Only use a soft cotton cloth dipped in analytically pure neutral solvent to wipe gently. Do not wipe with industrial solvents (alcohol, isopropanol, acetone, ether, toluene, xylene, carbon tetrachloride, MMA Body, etc.).
- 4. The working temperature of the lens should be within the temperature resistance limit of the lens material. Exceeding the temperature resistance limit will cause the lens to crack or melt and affect the service life of the lens. It is recommended that the upper surface temperature of the LED colloid should be less than 120 degrees.



Pl	N	HK-47@15-15_45-D9-0	0-1g-1	Product Name	HK D55 zoom mo	ode grou	ıp lens
Product	material			PC			
Package	diagram	Single Va	cuum packa	ge Bo	ox package	>	>
Product	packing	14	A/ Box	4	pcs/Layer		
	. 5	17	Layer/Box	952	A/ Carton		
	NO.	Part No	Part name	Size	Dosage	Unit	Remarks
	1	2.07.0063	Blister box	23cm*21cm	68	BAG	
Dookogin	2	2.08.0001	PE film	30cm*30cm	68	PCS	
Packagin g	3	2.06.0005	Reel label paper	6.2cm*8cm	68	PCS	
Materials	4	2.06.0005	Box label paper	6.2cm*9.2cm	1	PCS	
	5	2.06.0003	big plate	46.8cm*42.8cm	18	PCS	
	6	2.06.0001	big flat carton	48cm*44cm*19c	m 1	PCS	
Remarks		The loose packing is not subject	ct to this specif	ication. Customer's	s requirements shall	prevail	





Special notice

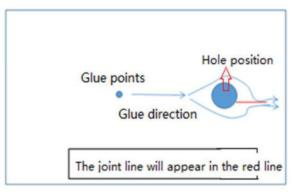
When gule pass through holes, columns and other structures, or part of the thin structure, will form a weld line. The product which uses multi-point injection welding line will appear because of the combination of sol, as shown below:

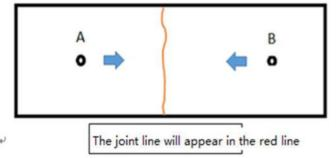
Syntneti











Please note:

The appearance of lines in the structure of the product as well as at the screw hole is a normal phenomenon, will not affect the actual use of the product, and can not be avoided at this stage.



Appearance inspection standards

1 Operating procedures

1.1.1Sampling standards, sampling plan and AQL

Test level : GB/T2828.1-2012The first part is according to the acceptance quality limit (AQL) retrieval batch inspection sampling plan, general inspection level Π level, CR class defect coefficient 0, MA defect rejection level AQL = 0.65, MI class defect rejection level AQL = 1.0; defect level please see 5.4.

2 Code table

Code	Code	Unit	Code	Code	Unit
	description			description	
N	Amount/pcs	pcs	D	Diameter	mm
L	Length	mm	Ħ	Depth	mm
W	Width	mm	DS	Distance	mm
S	Proportion	mm²	SS	Offset	mm

3 Test conditions

- 3.1 Sight distance and working hours: Sight distance should be 30-35cm, each side of the inspection time does not exceed 12s, the visual angle of 45-135 degrees;
- 3.2 Light: 2x40w cool white fluorescent lamp, the light source is 500-550mm away from the lens surface; in order to make the appearance defect can be correctly recognized, the illumination should be 500-1000Lux, and the observation time is 10 seconds.
 - 3.3 Visual inspection staff should be 1.0 (including corrected visual acuity) above, no color blindness, color weakness.

4 Appearance inspection standards

Test items	Judging standard	Inspection equipment	Defect level		
		Testing method	MI	MA	CR
	When start the machine and process, all products have to check the appearance of the sample, the appearance of the sample is divided into qualified samples and limited samples.				
Check the sample	1: Qualified sample refers to the appearance and structure standard of the product which recognized by the client, the sample size should be confirmed before mass production;	Sample comparison , visual			√

1		Ī	1	Ī	
	2: The limited sample refers to the limit of a particular exceptionally developed sample. Limit the sample only for its specific point of exception to confirm; The priority is higher than the other criteria in this table. When there is a limited sample, the limit sample shall prevail.				
Raw edge	Not allowed to affect the size and assembly	Visual, point card		√	
Scratch	1: Non-optical surface and non-exposed surface scratches should be visually insignificant and the length is less than 1/10 of the maximum surface size.	Visual, point card, calipers		√	
Fingerprint	Fingerprints are not allowed on all products	Visual		√	
Foreign objects, black spots, white spots	The product may not be attached to foreign objects, including oil, fiber, dregs of water gap and so on				√
Deformation	Insufficient filling shall not affect the appearance of the assembly and the exposed surfaces.	Visual, feeler			√
Poor ejection	Products may not appear bad ejection, including no convex top, thimble printed on the assembly surface shall not be higher than the product surface, non-assembled surface thimble height should not exceed the product size tolerances; thimble printing should be less than the product surface and no more than 0.3; thimble surface treatment should be consistent with the product side. Ejection strain: the optical surface and the appearance of the exposed surface after assembly are not allowed to have a strain, and the structural surface does not allow visual obvious strain.	Visual, point card		✓	
Insufficient filling	Insufficient filling shall not affect the appearance of the assembly and the exposed surfaces, The signature sample shall prevail.	Visual, point card		√	
Shrink	When the entire surface of the product shrinks, the optical properties and dimensions must meet the requirements, and the visual will not significantly affect the appearance.Part shrink reference point defects	Visual, point card		√	
Flow marks、Welding line	 1 : Product does not allow the presence of flow marks and welding lines unless the structure can not be avoided; 2: The remaining flow marks shall not appear in the optical surface, a single L ≤ 10mm, no more than two 	Visual		✓	

Bubble	No bubbles are allowed	Visual		√	
Foreign objects, black spots, white spots	Not obvious or D ≤ 0.3mm black spots and foreign bodies in the area of 100x100mm not more than 1; Exceeded foreign matter black spots is judged bad.	Visual, point card	V		
Damaged	No damage is allowed	Visual			√
Cold glue	Optical surface may not have cold glue, non- optical surface cold glue should meet the visual is not obvious.	Visual	V		
Bad incision	1: Do not affect the product size, shall not penetrate the optical surface, the cut should be smooth;	Visual			
	2: Laser cutting products, the optical surface burns shall not occur after the processing is completed. Beading must not affect product installation				√
	3: Three molds and hot runner gate shall not appear residue.				
Scrub	Scrub surface should be uniform, off the scrub phenomenon should not be obvious , A single off scrub imprint requires D \leq 1 mm and no more than 1 area within a 50x50 mm area	Visual		√	